Intertape Polymer Group Inc.

Sustainability Report 2020

Our Circular (Economy





Table of Contents

FORWARD-LOOKING STATEMENT This Sustainability Report contains "forward looking information" within the meaning of applicable Canadian securities legislation and "forward-looking statements" within the meaning of Section 27A of the Securities Act of 1933, as amended, and Section 21E of the Securities Exchange Act of 1934, as amended (collectively, "forward-looking statements"), which are made in reliance upon the protections provided by such legislation for forward-looking statements. All statements, other than statements of historical facts included in this Sustainability Report, including the Company's future sustainability goals, approach to sustainability, efforts to achieve a circular economy, product design and innovation goals, and business strategies, may constitute forward-looking statements. These forwardlooking statements are based on current beliefs, assumptions, expectations, estimates, forecasts and projections made by Intertape Polymer Group Inc.'s (IPG or the Company) management. Although the Company believes that the expectations reflected in these forward-looking statements are reasonable, these statements, by their nature, involve risks and uncertainties and are not guarantees of future performance. Such statements are also subject to assumptions and the Company can give no assurance that these assumptions will prove to have been correct and actual outcomes and results may, and often do, differ from what is expressed, implied or projected in such forward-looking statements, and such differences may be material. Readers are cautioned not to place undue reliance on any forward-looking statement. For additional information regarding important factors that could cause actual results to differ materially from those expressed in these forward-looking statements and other risks and uncertainties, and the assumptions underlying the forward-looking statements, you are encouraged to read "Item 3 Key Information - Risk Factors", "Item 5 Operating and Financial Review and Prospects (Management's Discussion & Analysis)" and statements located elsewhere in the Company's Annual Report on Form 20-F for the year ended December 31, 2020 and the other statements and factors contained in the Company's filings with the Canadian securities regulators and the US Securities and Exchange Commission. Each of these forward-looking statements speaks only as of the date of this Sustainability Report. The Company will not update these statements unless applicable securities laws require it to do so.Except where otherwise indicated, for all amounts presented in this report, including tabular amounts, (i) numbers are rounded whole numbers, (ii) financial numbers are presented in US dollars ("USD"), and (iii) ratios and percentages are based on unrounded numbers.

3 A message from our CEO & President

7 **Our Profile**

Organizational Overview Our Approach to Sustainability

Successes & **Opportunities**

12 **Our Products**

Product Design & Innovation Circular Economy **Product Material Health Product Performance**

21 **Our People**

Worker Safety **Employee Experience** Inclusion & Diversity Human Rights & Labor Standards Supply Chain Management Community Stewardship Stakeholder Engagement Partnerships & Collaborations 33

35 **Our Planet**

	8	Operations	36
/	9	Energy & Climate	37
		Waste	40
		Water	41

43

Our Performance

13	Economic Performance	44
15	Governance	46
17	Code of Conduct	47
18	Business Continuity & Risk	48
	Data Security	49

22	About this Report	50
24	Awards	51
26	Data Summary	52
	UNGC Index	60
27	GRI Index	62
28	SASB Index	67
29		
31		

OUR PROFILE

A Message from our CEO & President



OUR PRODUCTS

OUR PEOPLE

We are pleased to present the Intertape Polymer Group Inc. (IPG) 2020 Sustainability Report. Our longstanding and simple corporate mantra of "just do the right thing" is as relevant today as ever. The events of the past year impacted every one of us in some manner, from the COVID-19 pandemic to the greater recognition of social injustice. In the face of these challenges, an opportunity for positive change exists.

Embracing sustainability is one of the areas where we believe IPG can impact our employees, the communities where we live, our customers including end-users of our products, our suppliers, and our shareholders. 102-14

IPG has always focused on our employees' health and safety, and we emerged from 2020 stronger than ever in our safety message. We have established enhanced processes and procedures to implement safety measures that will continue to benefit us. I am incredibly proud of the accomplishments of our employees last year.

In 2020, we made several significant steps forward on our sustainability agenda.

We advanced our strategy to increase our offering of more C2C Certified[™] products. In 2020, IPG was awarded C2C Certifications for our Exlfilmplus performance shrink films, our SuperFLEX® and StretchFLEX[®] stretch film, and our NovaShield[®] structure membrane products. Each of these products is the first-to-the-world product in its respective product category to be C2C Certified.

We published our Sustainable Product Design and Development Vision Statement, publicly stating our commitment to developing safe, circular, and sustainable products.

The Board of Directors established a new committee of the Board, the Environmental, Social & Governance (ESG) Committee, to govern our stakeholder sustainability activities.

We formalized our sustainability management structure by introducing a Vice-President, Sustainability position reporting directly into the Chief Financial Officer.

Our Truro, Nova Scotia manufacturing facility achieved ISO 50001 certification of its Energy Management System. Truro is the first IPG facility to achieve ISO 50001 certification, signifying another critical step forward in our sustainability journey. We continued our focus on ENERGY STAR® practices. During this past year, we were recognized for the sixth consecutive time by the U.S. Environmental Protection Agency and the U.S. Department of Energy with the ENERGY STAR Partner of the Year Sustained Excellence Award for continued leadership and superior contributions.

We signed the Association of Plastics Recyclers Demand Champion Commitment letter signifying our support of including increased amounts of postconsumer recycled content in our products. We also signed the U.S. EPA America Recycles pledge to further demonstrate our commitment to supporting a circular economy and eliminating the

concept of waste.

Over the next several months, we will be formalizing our sustainability goals and will plan a public announcement in early 2022.

We are proud of the effort and commitment demonstrated by our employees and business partners that delivered the successes and opportunities shared in this report. However, we view sustainability as a journey, and we must continue to move forward. We will continue to do the right thing for People, Planet and Profitability, bringing a sustainable future closer through our actions and impacts every day.

Gregory Yul

OUR PLANET

OUR PERFORMANCE

OUR PROFILE

Successes 102-15



Our IPG Sarasota, Florida headquarters is the location of our finance, IT, sales and marketing, legal, and human resources functions.

Our Approach to Sustainability

- → ESTABLISHED an ESG Committee on our Board of Directors of Intertape Polymer Group Inc. (Board of Directors).
- → CONDUCTED a materiality assessment to identify and prioritize environmental, social, and governance topics relevant to IPG and our stakeholders.
- → HIRED a Vice-President, Sustainability to coordinate and direct our efforts.
- → EXPANDED our Sustainability Pillar to include recent acquisitions and Fibope.
- → ADOPTED a Sustainable Product Design and Development Vision, which places the precautionary principle outlined in the United Nations Global Compact (the Compact) and the Cradle to Cradle[®] (C2C) design principles as central pillars to guide our aspirational sustainable product lifecycle goals.
- → REVISED our IPG Environmental Policy to align with our vision of embracing sustainability and driving continuous improvement.
- \rightarrow DEVELOPED an Energy Policy and a Water Policy.
- → DEVELOPED our Water Impact Strategy, established the Water Committee, and completed an assessment of our operations relative to water-stressed regions.
- \rightarrow CONDUCTED virtual energy and sustainability summits.
- → CONTINUED efforts to establish long-term sustainability goals for our operations.
- → COMPLETED the initial EcoVadis supplier reporting assessment.

OUR PERFORMANCE

Our Products

→ TO DATE, four of our products have received C2C certification; two at the Bronze level (water-activated tape and Nova Shield structure membrane products), and two at the Silver level (Exlfilmplus performance shrink films and SuperFlex and StretchFlex stretch films). Together, our certified products represent 21% of total IPG sales.

→ CONTINUED to explore long-term goals to increase our products' recyclability.

 \rightarrow SET A GOAL to establish and implement a

How2Recycle labeling strategy for all eligible products by the end of 2021.

→ AT THE END OF 2020, 47% of our packaging products, by sales, were recyclable, reusable, or compostable.

Our People

- → CONTINUED to realize improvements in our safety performance, with downward trends in both our TCIR and LWCIR rates (defined on page 23).
- → MET THE CHALLENGE presented by COVID-19. As the world turned to e-commerce, they indirectly turned to us as a primarily business-to-business company focused on shipping and packaging supplies. We put safety measures in place, instituted paid leave for all U.S. employees for certain COVID-19-related reasons, implemented remote work practices where possible, and added significant safety protocols for those needing to be on site in our manufacturing facilities. At the end of 2020, we have had no cases of COVID-19 originating from our workplace.
- → EXPANDED FOCUS on Health & Wellness, with increased focus and communications company wide. This topic was discussed extensively during town halls and other employee communication meetings. We implemented various other communication channels including wellness activities and contests. The topic of mental health and personal well-being was at the heart of all of our wellness initiatives. The use of our Employee Assistance Programs was promoted and encouraged. Our focus was on the complete mental and physical health and wellness of our employees, their families, and our communities.
- → ADDED LANGUAGE to our supplier contracts about IPG participation in the Compact and our expectation that our suppliers abide by its commitments, even if they are not signatories themselves.
- → IMPLEMENTED actions stemming from 2019 Employee Engagement Survey, including more frequent and interactive virtual employee meetings, new feedback mechanisms, engagement training for supervisors and managers, and recognition programs.
- → INITIATED Leader Standard Work and Core Leadership training for supervisory employees.
- → RE-IMAGINED our programs and rallied to satisfy crucial needs in our communities, including donating food, physical goods, and volunteer hours to several causes.

Our Planet

- → EXCEEDED our goal to reduce energy intensity by 2.5% per year and CO2 emissions by 3% per year. Established in 2020 using 2019 as the baseline year, we have reduced our energy intensity by 7.16% and our CO2 emissions by 3.67%.
- → REALIZED a 7.03% decrease in direct (Scope 1)
 emissions and a 1.95% decrease in indirect (Scope 2)
 emissions from 2019 2020.
- → ACHIEVED a 2.79% reduction in carbon intensity in 2020 compared to 2019.
- → COMMITTED to reducing water withdrawal by 25% by 2030, using 2019 as our baseline year, focusing on reductions at those operations with water-stressed conditions. We made progress against this goal in 2020, with a 36.25 mega-liter (6.37%) reduction in our water use, with over 6.83 mega-liters of this reduction coming from facilities in water-stressed locations.
- → BECAME an Association of Plastics Recyclers (APR)
 Demand Champion by signing APR's Demand
 Champion Commitment letter signifying our support
 of including increased post-consumer recycled
 content in our products.
- → SIGNED the US EPA America Recycles pledge signaling our support to act with other pledge signatories to improve America's recycling system.
- \rightarrow RECEIVED the 2020 ENERGY STAR Partner of the Year award (6th year in a row).
- → EARNED the first ENERGY STAR certification at the Danville regional distribution center.
- → ACHIEVED the ENERGY STAR Challenge for Industry in our Danville stretch film operation by reducing energy intensity by more than 21 percent within four years from a 2015 baseline year.
- → INSTALLED a new rooftop solar array at our Daman, India facility. The solar facilities annual generation is 115,000 KWhr, with an expected 81 MT of C02e emissions reduction annually.
- → OBTAINED the ISO 50001 certification in Truro, Nova Scotia.



→ BROADENED our transportation pool points across the country (grouping shipments for the initial portion of the trip) and reduced our footprint in the LTL network, increasing logistic efficiency and further reducing our overall impact on the planet. In 2020 the expanded use of pool points resulted in a savings of over 651,000 C02 metric tons.

 \rightarrow JOINED the Renewable Energy Buyers Alliance (REBA).

Our Performance

- \rightarrow GREW our business despite the pandemic,
 - demonstrating our ability to address the challenges of an uncertain environment.
- \rightarrow SUCCESSFULLY leveraged existing systems and
 - processes to create a framework for new processes to address COVID-19.
- → ACCOMMODATED the data security and technology needs to support the increased number of ______
 - remote employees and significant demand on our e-commerce platform.

Opportunities

Our Products

- \rightarrow INCREASE the number of C2C Certified products.
- → DEFINE and step into our role to help address the global challenge of plastic waste.
- → CONTINUE to focus on sustainable packaging to help to develop the market for sustainable packaging materials.
- → DEVELOP a supply chain for plastic recyclate that performs as well or better than the current raw material supply chain for resin.
- → IMPLEMENT sustainable packaging for IPG's packaged products and eliminate the use of PVC in packaging.
- → EXPAND the use of renewable materials as potential replacements for non-renewable material sources and drive demand for recycled content by including postconsumer recycled content in our products.
- → CONTINUE to work with our suppliers and third-party assessors to evaluate the human and environmental health impacts of our raw materials and finished products.

Our Approach to Sustainability

- → CONTINUE To improve our effort reporting in accordance with the <u>CDP</u> (formerly Carbon Disclosure project), to inform and improve our efforts to manage our environmental impacts.
- → INCREASE the number of facilities with ISO 9001, 14001, and 50001 certifications, and expand participation in the OSHA VPP program.
- → EXPAND sustainability reporting to additional frameworks, including CDP and the Task Force on Climate-related Financial Disclosures.
- → ENHANCE data collection and assurance protocols for further transparency in our sustainable reporting.

Our People

- → CONTINUE to foster and develop a respectful and equitable work environment that allows room for individuals of varying walks of life to feel welcome.
- → STRIVE to create a diverse, global workforce that represents the communities in which we operate.
- → CONTINUE to integrate new acquisitions into the IPG system, to normalize recordkeeping practices across all sites, and to implement our digital safety platform, which is scheduled for roll out in 2021.
- → EXPLORE ways to better understand the risk for child labor, forced or compulsory labor, or limits to freedom of association or collective bargaining in our operations and supply chain.
- → CONTINUE to integrate our culture of community stewardship throughout our global facilities, including our more recent acquisitions.

OUR PERFORMANCE

Our Planet

- \rightarrow INCREASE the number of C2C Certified products.
- → FOCUS on water conservation with an emphasis on operations in high-water risk geographies. Seven of our operating facilities, or 27 percent, are in parts of the world considered to be at high or extremely high-water risk.
- \rightarrow BROADEN renewable energy purchasing options.
- → CONTINUE to explore opportunities to reduce our waste generation, and eliminate the waste sent to landfill.

Our Performance

- → FURTHER identify risks and opportunities posed by climate change that can generate substantive changes in operations, revenue, or expenditure.
- → CONTINUE to innovate to offset the physical, regulatory, and reputational risks and meet related market opportunities.
- → CONTINUE to maintain the data security posture of our organization to protect our most valued assets both now and into the future.



INTERTAPE POLYMER GROUP INC. is a recognized global leader in packaging and protective solutions for industrial markets in North America, Europe, Asia, and other geographies. We have embraced sustainability as a key strategy for achieving our vision and mission and as a primary driver to achieve operational excellence and do what is right for our employees and communities. We are committed to maximizing our positive impact on the environment and society as a whole and strengthening our sustainability performance over time. The results of a recent materiality assessment inform our sustainability strategy, governance,

Organizational Overview

Intertape Polymer Group Inc. is a recognized leader in the development, manufacture and sale of a variety of paper and film based pressure-sensitive and water-activated tapes, stretch and shrink films, protective packaging, woven and non-woven products and packaging machinery for industrial and retail use. 102-1. 102-2

OUR PRODUCTS



Headquartered in Montreal, Quebec, and Sarasota, Florida, in 2020 IPG employed approximately 3,600 employees with operations in 31 locations, including 21 manufacturing facilities in North America, four in Asia, and one in Europe. IPG is registered with the Toronto Stock Exchange. (TSX: ITP) 102-3, 102-4, 102-5, 102-7, RT-CP-000.c

IPG provides packaging and protective solutions for industrial markets in North America, Europe, Asia, and other geographies. IPG's extensive product line permits IPG to offer tailored solutions to a wide range of end-markets, including general manufacturing, fulfillment, food processing, building and construction, retail, transportation, and other applications. 102-6

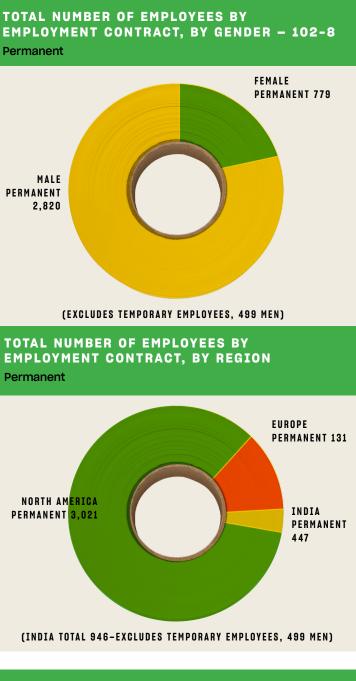
IPG has assembled a broad range of products by leveraging its manufacturing technologies, research and development capabilities, global sourcing expertise, and strategic acquisitions. Acquisitions slowed in 2020, and in response to COVID-19 uncertainties, an employee restructuring initiative resulted in the reduction of 52 jobs. We explain the financial impact of restructuring in our Form 20-F filing. Later in the year, IPG ramped up capital expenditures to address production needs mainly related to e-commerce products. 102-10

Information on employees and other workers

Human Resources (HR) has compiled this data as reported from each facility for permanent employees. IPG does not have a material number of temporary employees. No workers who are not employees perform a substantial portion of IPG's activities. 102-8

OUR PLANET





OTAL NUMBER OF EMPLOYEES (Employment type, by gender – 102-8							
nployee Type	Male	Female	TOTAL				
III-time	2,816, 78%	774, 22%	3,590				
art-time	4	5	9				


OUR PROFILE

f

OUR PRODUCTS

Our Approach to Sustainability

Our Vision to be the Global Leader in Packaging & Protective Solutions



OUR STRATEGY STRENGTHEN the product bundle **EMBRACE** sustainability

EXPAND the global footprint **DRIVE** operational excellence

OUR PEOPLE

Over the past year, we have continued to operationalize our sustainability approach and embed it in every aspect of our operations, from product design and innovation to manufacturing and supply chain.

Sustainability is a key strategy for IPG. Our continuous improvement initiatives focus on a safe work environment, environmental stewardship, efficiency in raw material and energy usage, and good corporate citizenship forming the foundation for adopting the more holistic approach espoused by sustainability.

In 2020, IPG adopted a *Sustainable Product Design* and Development Vision Statement, which places the precautionary principle outlined in the Compact and C₂C principles as central pillars to guide our aspirational sustainable product lifecycle goals. 102-11

In 2020, we continued our engagement with William McDonough, co-author of "Cradle-to-Cradle: Remaking the Way We Make Things," as a strategic advisor and continued to embed practiceproven processes to implementing circular economy solutions. We also established an ESG Committee on our Board of Directors and hired a Vice-President, Sustainability to guide our efforts further. Our sustainability framework is driven through four Sustainable Value Network (SVN) teams, each with its own mission, as shown below:

- Product and material innovation: To use the C2C protocol to certify products, assessing and optimizing the building blocks used in our products to fit into the circular economy of the future.
- Circular economy solutions: To direct the development of IPG products to better align with the circular economy by improving their recyclability, increasing their recycled/ renewable content, or improving their recycling processes.

OUR PLANET

- →

In 2020, dedicated SVN teams established benchmarks, set targets, and developed data collection processes to measure our progress. We describe these efforts throughout this report. These efforts are reinforced through our commitment to the Compact. As a signatory, we have adopted the ten principles governing Human Rights, Labor, Environment and Anti-Corruption that link closely to the United Nations Sustainable Development Goals (UNSDGs), as shown on

the next page.

OUR PERFORMANCE

Operational footprint: To eliminate the concept of waste. People and communities: To align IPG's activities to create a better future for our people and communities.

SUSTAINABILITY REPORT 2020

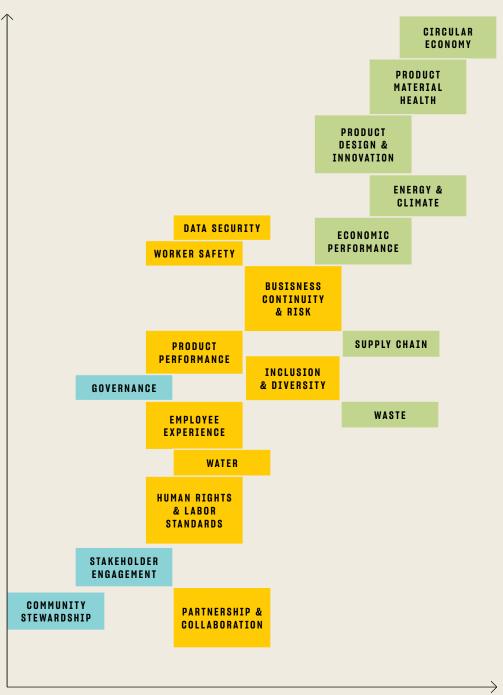
IPG Materiality Results 102-47

IMPACT

ш

ō

SIGNIFICANCE



IMPORTANCE TO STAKEHOLDERS

Materiality Assessment

In 2020, IPG conducted a materiality assessment to identify and prioritize environmental, social, and governance topics relevant to IPG and our stakeholders. The results inform our sustainability strategy, governance, and reporting. **102-46**

We performed a high-level study of sustainability trends, the Compact commitments, UNSDGs, relevant Sustainability Accounting Standards Board (SASB) standards, Global Reporting Initiative (GRI) standards, and other indices/pertinent standards to IPG. We also reviewed an assessment of peer companies' priorities, selected customer websites and reports, and generated an updated master list of topics based on the review.

Next, we identified key stakeholders by category. Contacts within IPG interacting with these stakeholders and stakeholder groups, and methods of interaction, were identified, and interviews were conducted with IPG staff to identify the key topics of interest to each. See the Stakeholder section on page 31 of this report for a table listing our key stakeholder groups. **102-40** Informed by this work, a revised list of issues was validated with IPG's senior management and further revised to reflect their input. The result was a list of material topics and boundaries associated with IPG's operations, services, and products.

To prioritize the material topics for reporting, a diverse group of IPG staff ranked the issues for importance to stakeholders and their significance following the GRI. The resulting ranking appears to the left. **102-47** The process used followed that outlined in GRI 101: Foundation 2016.

While our 2020 materiality assessment did identify some differences in topics and ranking relative to our previous material topic list, the lists are closely aligned. Notable additions include Product Material Health, Governance, Business Continuity & Risk, and Economic Performance, among other differences.



OUR PERFORMANCE

i

OUR PROFILE

OUR PRODUCTS





At a site level, each location's Operations Manager is responsible for the performance of the IPS. Local teams set improvement goals aligned to our operational strategy which are reviewed and approved by the Corporate Steering Team, comprised of the Global Continuous Improvement Leader and the Corporate Pillar Leaders. Each site audits its performance against metrics tracked at the site and the system itself.

00

IPG employees at our facility in Tremonton, Utah assess rolls of finished materials. Our IPS helps guide materials management best practices.

Bridge to Excellence Intertape Performance System

We implement our sustainability initiatives through the Intertape Performance System (IPS), our daily management system that drives continuous improvement throughout the Company. Based on six guiding principles—engagement, alignment, measurement, communication, operational focus, and use of zero-based loss techniques—IPS provides operational guidance for everything we do. In 2020, we took several steps to strengthen the implementing framework—updating our *Environmental Policy* and developing an *Energy Policy*, a *Water Policy*, a Sustainable Product Design and Development Vision Statement, and a Commitment to Inclusion and Diversity. Along with our Corporate Health and Safety *Policy*, these policies help to ensure we do the right thing.

Our operations are organized around eight pillar teams—safety, sustainability, visual communication, equipment optimization, organizational development, quality management, complexity management, and innovation, supported by a continuous improvement team. Currently, 15 of IPG's 28 facilities use the IPS.

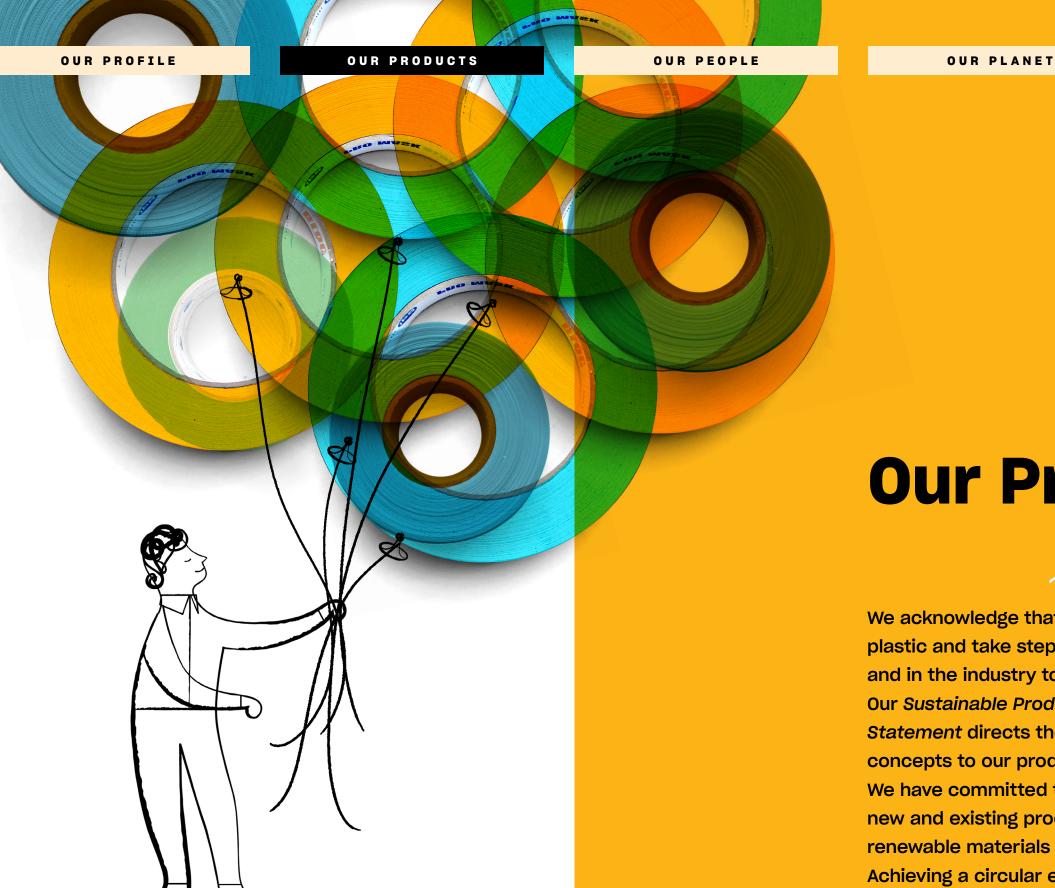
We postponed our plans to expand the IPS to our remaining facilities in 2020 due to COVID-19. As an interim effort, our scope was back to basics. The IPS effort was shifted towards:

OUR PERFORMANCE

Establishing a COVID-19 response playbook to guide our sites through a framework for policies, cleaning and sanitizing, social distancing, and best practice sharing.

→ Training cross-functional groups on leader standard work (LSW) and core leadership skills such as recognition, coaching, and constructive feedbackcrucial elements of an effective culture and daily management system.

→ Updating core training materials and developing an IPS academy (a one-stop-shop for training materials).



We acknowledge that many of our products are made from plastic and take steps to drive changes within our walls and in the industry to realize more sustainable solutions. Our Sustainable Product Design and Development Vision Statement directs the application of "safe and circular" concepts to our products' design and development. We have committed to eliminating toxic substances from new and existing products and incorporating recycled and renewable materials while maintaining product performance. Achieving a circular economy is a long-term objective, but we are dedicated to working towards it.

f

OUR PERFORMANCE





Our Products

f

Product Design & Innovation

Reinforcing our commitment by designing products for a safe and circular economy

OUR PEOPLE

OUR PLANET

As a packaging and protective solutions company, our products are made primarily from paper and plastic. Concern about plastic use continues to increase, and statistics about its persistence in the environment abound.

At IPG, we acknowledge this reality and take steps to drive changes, both within our walls and in the industry, to realize more sustainable solutions. In 2020, we adopted our Sustainable Product Design and Development Vision Statement, which places the precautionary principle outlined in the Compact and the C₂C design principles as central pillars to guide our aspirational sustainable product lifecycle goals. 102-11

Also in 2020, we began the development of a goal to have a percentage of the products we manufacture certified by C2C by 2025. To achieve this goal, we will integrate C₂C Certification into our new product development and procurement processes, assessing all inputs used in manufacturing IPG products and prioritizing optimization opportunities. To date, four products have achieved certification; two at the Bronze level (water-activated tape and Nova Shield structure membrane products), and two at the Silver level (ExlPlus performance shrink films and SuperFlex and StretchFlex stretch films). Together, our certified products represented 21% of total IPG sales in 2020. For 2021, we have identified ten additional products for certification and already submitted two of them. We will also be prioritizing alternatives to PVC packaging. In 2020, reusable, recyclable, and compostable products generated 28% of our revenue. RT-CP-410A.2

OUR PERFORMANCE

We manage our research and development (R&D) efforts at the product level, overseen by the IPG R&D Leadership Team. Our approach is to design for next-use, and the following sustainable product design criteria and development guidelines are used throughout the enterprise wherever and whenever possible:

- → Measure and assess our products per the C2C Certified Product Standard. Target C2C Certified Product Standard Silver status for new products and evaluate our current product lines to implement measures to achieve Silver status for existing products.
- → Eliminate the use of toxic substances from new and existing products, as well as our manufacturing processes.
- → Incorporate recycled and renewable materials in product design and purchasing.
- → Reduce raw material usage without compromising the integrity and function of the product.
- → Improve the recyclability of existing products and design with an aspirational goal of 100% of our products being recyclable.
- → Minimize the environmental impact across all products' lifecycle and design products to facilitate positive environmental impacts through the rest of the supply chain.

In 2019, we established cross-functional teams charged with setting sustainability goals for IPG to fully integrate sustainability as a driver for IPG's businesses moving forward. Our Materials and Product Innovation team, headed by the Director, Product Management and reporting to the Senior Vice-President, Supply Chain and Global Sourcing, focuses on utilizing the C2C Certified Product Standard to drive and measure our product innovation process. For certification, the standard assesses environmental and social performance across five critical sustainability categories: material health, material reuse, renewable energy and carbon

OUR PRODUCTS

OUR PROFILE



State-of-the-art equipment shown here at our Midland, North Carolina facility is key to keeping our employees safe and keeping up with customer demands.

management, water stewardship, and social fairness. Over time, more sustainable options (e.g., renewable or natural materials, renewable energy) replace less sustainable options (e.g., nonrenewable or harmful materials, fossil fuel-based energy use). The standard encourages continuous improvement over time by awarding certification based on ascending performance levels and requiring certification renewal every two years. Products can be certified as Basic, Bronze, Silver, Gold, or Platinum. 103-2

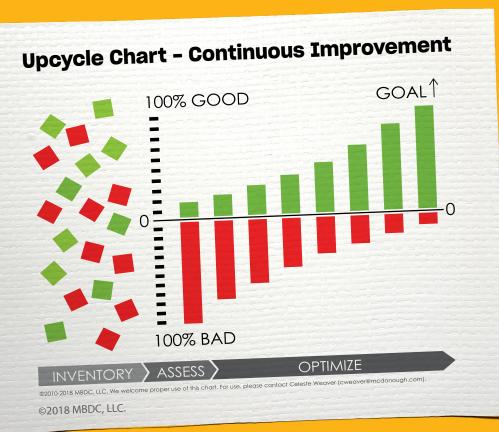
OUR PEOPLE

The inventory and assessment process is complex. The first step is an inventory of the product, including identifying all its material components. Suppliers must share the components in their products, which we accomplish through a third party. Our Global Sourcing Team assists by facilitating C2C material assessments of our suppliers and fostering engagement with key suppliers. Once identified, we assess the components to identify improvement opportunities, including exploring natural products to replace petroleum-based materials. Once the team completes the selected improvements, they submit the product for certification. RT-CP-410A.3

OUR PLANET

How2Recycle

Sustainable Packaging Coalition/How2Recycle® In partnership with How2Recycle, IPG offers consumers information on the opportunities to recycle our products. How2Recycle is a voluntary, standardized labeling system that communicates recycling instructions to the public. At the end of 2020, a total of 10 IPG product lines have been approved to use the How2Recycle labeling system.



OUR PERFORMANCE

i

OUR PROFILE

Circular Economy

f

Eliminating the concept of waste

OUR PRODUCTS

The global economy's established manufacturing processes are predominately linear—extracting the raw materials needed, making a product, and then disposing of it at the end of its useful life. This Take-Make-Waste model is unsustainable, becoming even more so as the population of the planet increases and the need to provide a sustainable life for all becomes a universal goal. For a global company such as IPG, the impact can also be global.

But there is an alternative. Called the "circular economy," it emulates natural lifecycles, and eliminates the concept of waste so that all products and their components become "food" for other systems—either biological (returning to nature) or technical (returning to industry).

Achieving a circular economy is not easy and requires a global change in how we make our products. But at IPG, we believe we can get there. IPG's Manager, Research and Development reports to our Senior Vice-President, Sales and Marketing and oversees our Circular Economy Solutions SVN. This SVN has a mission to direct the development of IPG products to better align with the Circular Economy by improving their recyclability, increasing their recycled/renewable content, decreasing their reliance on virgin raw materials, and improving their recycling processes with the overall goal of designing or redesigning products that fit in a circular economy. **103-2**

The primary raw materials used by IPG include resins, adhesives, paper, additives, color concentrates, and reinforcements, along with lesser amounts of several other materials. We are exploring long-term goals to increase our products' recyclability, committing that IPG's Packaging Products will be recyclable, reusable, or compostable by targeted percentages. We have classified all product families as recyclable or non-recyclable, and if non-recyclable, identified why. IPG has set a goal to establish and implement a How2Recycle labeling strategy for all eligible products by the end of 2021. For those that are not recyclable, we are working to

OUR PEOPLE OUR PLANET 4) ANUFACTURE ANANUFACTURE ANANUFACTURE 个 J AV MATERALA A PE

i



15

OUR PEOPLE

f

OUR PRODUCTS

IPG Becomes an APR Recycling Demand Champion



IPG became an Association of Plastic Recyclers (APR) Demand Champion in 2020. The APR Recycling Demand Champions Campaign helps drive investment and increase post-consumer recycled resin supply (PCR).

improve their recyclability. At the end of 2020, 47% of our packaging products, by sales, were recyclable, reusable, or compostable.

Other paths to increase our products' circularity are to explore the use of renewable materials as potential replacements for non-renewable material sources and to drive demand for recycling by including post-consumer recycled (PCR) content in our products. Both of these efforts are underway.

Our goals explore ways to increase the externallysourced recycled material in our products, committing to IPG's protective packaging products containing a targeted percentage of recycled content, of which a specified amount will be post-consumer. For plastics, our challenge in achieving this goal is obtaining the recycled materials at the quality level needed for our products. The market to provide these materials is lacking, though demand is increasing. As a result, quality post-consumer recycled materials are difficult to produce and costly to procure. We are working with multiple PCR manufacturers who are driving quality improvements in the PCR industry, and in 2020 successfully identified viable sources for PCR resins, purchasing over 38 metric tons of plastic resins comprised of PCR content.

For paper, the challenge is meeting the quality performance requirements for our products with recycled fibers. In 2020, we purchased wood-fiber-based raw materials from sources considered to be renewable, or from certified sources, but none containing recycled content. RT-CP-430A.1

In 2020, we purchased approximately 260,000 metric tons of primary raw materials, compared with approximately 186,000 metric tons in 2019* and 191,000 metric tons in 2018*. Of this amount, 23% is from renewable resources, while 77% is from nonrenewable resources. **301-1** In 2020, the percentage of recycled input materials (raw materials from recycled content) used to manufacture our primary products was 0.01%, 23% from renewable resources, and 23.01% combined. 301-2, RT-CP-410A.1

* 2019 and 2018 data does not include Better Packages, Capstone, Powerband, Fibope, Polyair, Maiweave, and Nortech

OUR PERFORMANCE



Our Curby[™] Mailer is a 100% recyclable, curb-side friendly package that promotes a circular economy and helps answer E-commerce growth challenges

SUSTAINABILITY REPORT 2020

OUR PRODUCTS

Product **Material Health**

Optimizing the building blocks used in our products



Threading this machine to open a line that manufactures our AirSpace air pillow film takes teamwork from these coworkers at our facility in Chicago, Illinois.

IPG has adopted a Sustainable Product Design and Development Vision Statement, which places the precautionary principle as outlined in the Compact and the C₂C principles as central pillars to guide our aspirational sustainable product lifecycle goals. Our vision commits us to eliminate the use of toxic substances from new and existing products and our manufacturing processes and incorporate recycled and renewable materials in product design and purchasing while maintaining product performance. At its core, our vision will allow us to apply "safe and circular" concepts to our design and development of our products.

OUR PEOPLE

Our Product and Materials Innovation SVN will use the C₂C protocol to certify products, assess, and optimize the building blocks used in our products to fit into the circular economy of the future. Using our C₂C process, we intend to assess our products (all new and existing) for material health. According to the C₂C protocol, the material health review generates material assessment ratings based on the hazards of chemicals in products and their relative routes of exposure during use and end-of-use product phases. The C2C protocol drives a continuous improvement process, requiring review every two years, so materials for which no alternatives are feasible during one review may be reassessed and improved in a subsequent review cycle. Find more information about the Material Health Assessment on the C₂C website. RT-CP-410A.3

Assessing all of our products for material health is not a simple undertaking. The Product and Materials Innovation SVN, headed by the Director,

OUR PLANET

Product Management and reporting to the Senior Vice – President, Supply Chain and Global Sourcing, focuses on utilizing the C₂C Certified Product Standard to drive and measure our product innovation process. 103-2 The C₂C material health protocol also includes an extensive list of banned substances and targeted threshold levels, including lead, cadmium, mercury, hexavalent chromium, phthalates, phenols, and formaldehyde. We aspire to remove these C2C banned substances from our products and manufacturing processes. RT-CP-250A.2


OUR PERFORMANCE

As discussed in the Product Design & Innovation section of this report (see page 13), four products were certified in 2020 using the C2C process.

f

Product Performance

Performance to count on even when faced with the unexpected



OUR PRODUCTS

Reinforcement threads shown here at our Midland, North Carolina facility are key to the successful performance of our water-activated tape products.

We make our products to perform for our customers, for business growth, and increasingly for the good of the planet. We balance innovation, material health, and regulatory requirements, as well as C2C principles.

OUR PEOPLE

In 2020, we were incredibly pleased to have had our products perform to our usual high standard, continue our sustainability journey with respect to our products, and have our products be essential in response to the COVID-19 pandemic as described below.

E-Commerce Lifeline: As the pandemic unfolded, we mobilized our supply chain to keep our customers' (major online retailers) e-commerce moving with a full array of domestically available packaging supplies to keep up with an unprecedented demand for shipped goods.

Containment Solutions: In accordance with the Center for Disease Control and Prevention's (CDC) recommendations and mandates by local, state, and national government, our containment solutions meet needs and provide help in times of crisis.

- → Social distancing floor marking tape (masking tape, aisle marking tape)
- → Economical duct tape for bag sealing in hospitals, medical centers, nursing homes, and rehabilitation centers dealing with medical waste
- → Duct tape and polyethylene tapes for sealing HAZMAT and personal protective equipment (PPE)
- → Double-coated tape and polyethylene tapes for quick and easy hanging of poly sheeting and poly drapes
- Structure fabric for COVID-19 temporary testing/ → medical structures

OUR PLANET

Curbside Pickup & Retail Solutions: We were ready to help businesses create and maintain a steady flow of properly spaced customers with a full array of domestically available tapes and other products to keep up with changing dynamics.

- color-coding takeout containers and food categories and for marking social distancing area, aisles, and hazard areas
- → Barricade and flagging ribbons for marking restricted areas

OUR PERFORMANCE

i

→ NovaWrap[™] Aspire, a nonwoven breathable house wrap, has passed both AAMI level 2 and 3 requirements as a medical/surgical gown material (see sidebar PG 20) → Heavy-duty, water and UV-resistant poly tape for sealing, seaming, and repair of temporary structures → Barricade tapes and polyethylene tapes to easily block off areas to ensure government health guidelines

- → Polyethylene tapes for marking social distancing areas at business pickup sites
- → Aisle marking tapes for traffic management → Colored masking tapes and dispensers for
- → Bag sealing tapes and dispensers for color coding and bag sealing
- → Tape shooter 404 dispensers for packaging deli products
- → Double-coated tapes for posting informational signage informational signage

Back to the Classroom Solutions: When it came time to return to schools and universities, our products were ready to help create and maintain a safe and productive learning environment.

INTERTAPE POLYMER GROUP INC.

OUR PROFILE

f

Water-Activated Tape: In February 2020, our natural kraft water-activated tape (also known as WAT or Gum Tape) was awarded the first worldwide C₂C Bronze certification for a carton closure product. All our water-activated tape is recyclable with the carton on which it is applied, contributing to the recycling stream with corrugate cartons, one of the most widely recycled packaging products.

Exfilmplus® Shrink Film: In July 2020, Exfilmplus® performance shrink films were awarded the first worldwide C₂C Silver certification for shrink film. Exfilmplus[®] films are cross-linked, providing customers with a stronger film capable of working in a wider variety of equipment and sealing systems.

NovaShield[®] Structure Membrane: In August 2020, NovaShield[®] Structure Membrane products were awarded the first worldwide C2C Bronze certification for a structure membrane product. NovaShield[®] Structure Membrane products are used to construct fabric buildings for all climates and feature a patented weave that produces impressive strength-to-weight ratios, and its lighter weight makes for easier, faster, money-saving installations.

StretchFLEX® and SuperFLEX® Stretch Film: In

OUR PRODUCTS

In October 2020, our SuperFLEX® and StretchFLEX® stretch films became the first worldwide C2C Certified Silver stretch wrap products. Stretch film is primarily used to secure pallet loads of products before shipment or warehouse relocation. IPG produces blown stretch film and cast stretch film in our modern stretch production facilities, assuring we will have the right type of product to offer our customers, regardless of the application.

We consider all our products' material health and safety impacts by applying voluntary and mandated health and safety assessments during the development and manufacturing process. **416-1** Our goal is to use the demanding C₂C standards to assess all our products. See the Circular Economy section of this report on page 15.

We provide technical data and article information sheets with detailed information about our products on our website and respond to regulatory or specific substance queries. When applicable, product labels include information such as safety warnings or recycling protocols. 417-1 For more information, see the Product Design & Innovation section of this report on page 13.

rolls of premium-grade paper that provide backing for our water-activated tape.





OUR PLANET

OUR PERFORMANCE

f

OUR PRODUCTS



OUR PEOPLE

IPG Collaborates with Stanfield's to Manufacture PPE Medical Clothing

In March 2020, our facility in Truro, Nova Scotia partnered with Stanfield's, another local manufacturer that makes clothing, and retooled our operations to make coated fabrics for PPE and medical clothing for healthcare workers on the front lines of the pandemic. At Truro, the Research and Development team worked to get our NovaWrap Aspire product, a nonwoven breathable house wrap, qualified as surgical gown material. We supplied this material in large quantities to the clothing manufacturer, and they sewed it into the much-needed protective gowns used in the treatment of COVID-19 patients. Through a network of several clothing converters we sold enough material for approximately 11 million medical gowns in 2020. Here IPG employee Trevor Arthurs models one of the gowns.

OUR PLANET

Tuck Tape in Hospitals and the News

During the pandemic, IPG's Tuck Tape brand sheathing tapes have been used in hospitals to create negative-pressure isolation wards by sealing gaps, doors, windows, ceiling panels, and other air intrusions in an effort to limit the spread of COVID-19. In Ontario, Canada, a family used Tuck Tape to create a "hug glove" to hug their grandmother safely on Mothers' Day.

→ Watch video here.

OUR PERFORMANCE

i



INTERTAPE POLYMER GROUP INC.



Safety is our top priority and the shared responsibility of every employee. We strive to create a diverse, global workforce that represents the communities in which we operate. IPG is committed to providing a work environment respectful of Human Rights and free of discrimination, harassment, and retaliation. We expect the same from our vendors and we ask them to model our commitment as Compact signatories because we cannot do this alone. Together with our employees, we care for the communities we share. We engage with stakeholders to help shape our sustainability journey and work in collaboration with partners for more impact.

Worker Safety

Safety is at the heart of what we do and how we do it



An IPG employee at our Tremonton, Utah facility is safe at work. Safety is a top priority at IPG and the shared responsibility of every employee.

INTERTAPE POLYMER GROUP INC.

OUR PEOPLE

COVID-19 presented a unique challenge for all companies operating in 2020. As part of the essential supply chain, we met the challenge by putting safety measures in place, instituting paid leave for all U.S. employees for certain COVID-19-related reasons, implementing remote work practices where possible, and designing and implementing significant additional safety protocols for those needing to be onsite in our manufacturing facilities. As of December 31, 2020, we had not experienced any workrelated outbreaks at our facilities. We attribute this to our aggressive COVID-19 safety practices, bucketed into four main areas:

- → **PROACTIVE COMMUNICATION:** Portal to facilitate communication, including weekly COVID-19 updates for Operations Managers and town halls for all staff conducted by IPG's senior management.
- → **PREVENTION:** Cleaning and sanitization processes including disinfection using UVC light and ozone to sanitize areas and objects; social distancing including camera monitoring to assess social distancing performance and wearables to alert workers when the adequate distance is not maintained and to help with contract tracking if needed; mandatory mask requirement; remote working; physical barriers; touchless entry and exit, and temperature monitoring.
- **RESPONSE PLAN:** Incident response and 'ready-→ to-go'-resources like cleaning kits.
- → BEST PRACTICE SHARING AND TECHNOLOGY: Quicker knowledge transfer across locations managed by a dedicated corporate team, including a COVID-19 Best Practice Matrix, as well as the evaluation of technologies to manage risk and automate processes.

SA

20 20

20

Safety Practices & Performance

Safety is a top priority at IPG and the shared responsibility of every employee. Safety is overseen by our Director, Safety, reporting to the Senior Vice-President, Human Resources. We are proud that our positive trends in safety performance continued in 2020, despite challenges presented by COVID-19.

FETY PERFORMANCE 403-9									
N R	TCIR+	LWCIR+	FATALITIES	HIGH Consequence Injuries- Employees	RATE OF HIGH Consequence Injuries- Employees				
20*	1.9	0.6	0	2	0.05				
19*	2.6	0.9	0	5	0.12				
18*	2.6	1.1	0						

+ INCLUSIVE OF HOURS WORKED BY BOTH EMPLOYEES AND WORKERS WHO ARE NOT EMPLOYEES BUT WHOSE WORK/ WORKPLACE IS CONTROLLED BY THE ORGANIZATION. RATES ARE CALCULATED ON 200,000 HOURS WORKED. *8.2 MM HOURS WORKED IN 2020, 8.2 MM HOURS WORKED IN 2019, AND NOT **REPORTED IN 2018**


IPG did not experience any fatalities at our sites in 2020. Sprains, strains and hand injuries continue to account for the majority of incidents. Work-related hazards that pose a risk of high consequence injury continue to include moving equipment and machine hazards. We continue to implement engineering controls, increase training, modify work instructions and procedures, or shift to less manual tasks to address these risks. 403-10

Our strong management system, known as the IPS (see Bridge to Excellence IPS section of this report for more information) drives this performance, grounded by our Corporate Health

and Safety Policy, and supported by expectations set and resourced by our senior management team.

The IPG operations team oversees IPS, supported by safety leadership teams, working together to set and achieve performance improvements. (For additional

OUR PRODUCTS



details, see Worker Safety in our 2019 Sustainability Report). IPS is based on a traditional plan-do-checkact management system framework, applies to all employees, including full-time and temporary workers, and undergoes routine internal audits. Our safety programs have not been audited or certified by an external third party **103-2; 403-1; 403-8**

We reinforce our commitment to safety through our internal safety recognition programs.

In 2020, we successfully deployed health and safety plans, conducted safety training, and ultimately reduced the number of exposures. Individual facility objectives continue to focus on hazard identification and reduction, employee training, and self-assessment. Site metrics include the number of hazards corrected and various leading and lagging indicators, which get reported to management monthly. Tracked lagging indicators continue to include, but are not limited to, total Occupational Safety and Health Administration (OSHA) recordable cases, Total Case Incident Rate (TCIR), Lost Workday Case Incident Rate (LWCIR), and Days Away Restricted or Transferred (DART) cases, while leading indicators include on-time training completion, near misses, and the number of exposures reduced.

IPG's safety programs encourage employees to identify, correct, and report hazardous conditions or situations, and every employee is empowered to stop work if necessary. Company policies protect employees against reprisals for the identification of safety hazards. We conduct safety audits, daily workplace inspections, develop and track safety work orders, and consider employee suggestions to identify and reduce workplace hazards, supplemented by the use of process hazard and job safety assessments to identify risks at the operational level. The Job Safety Assessments (JSAs) evaluate potential hazard controls based on various risk assessment factors. The Process Hazard Assessment (PHA) is an essential counterpart in the risk assessment process, focusing on workplace layout and design, equipment design,

and risk reduction using various control methods. 403-2 Our goal in 2021 is to fully implement a digital safety platform that will improve our overall incident management program, capture and track potential hazards, and provide new leading indicators to our Health and Safety Management System.

OUR PEOPLE

Worker health and safety committees are in place at a majority of our manufacturing facilities, as required by law, collective bargaining agreement, or as part of the IPS, which incorporates worker participation, consultation, and communication at the shift-to-shift and worker-to-management levels (see Bridge to Excellence IPS section for more information). Worker health and safety committee meeting frequencies vary from site to site but in no case less than quarterly. 403-4

Safety training occurs throughout IPG, at all locations and levels of the Company. Required safety training is conducted monthly and includes both new employee and refresher training. The Operations leadership team monitors training topics identified at the local level, and training metrics are tracked in the monthly safety report. Typical training includes hazard recognition, forklift safety, emergency planning and response, electrical safety, and other essential workplace topics. **403-5**

The Occupational Health Services we offer vary by site. Currently, all offer basic first aid services on-site, and some are equipped with first responders. We are setting up an online service, where employees will be able to talk to a nurse on the phone or complete a doctor visit online. Emergency services are provided off-site. 403-3

We promote worker health by providing health services (for all full-time employees), and persistently focusing on employee wellness through weekly wellness communications and the employee assistance program site.

In the U.S., our medical, dental, and vision plans primarily address non-occupational health services. Our medical plans include preventive care and wellness care through well-visits and preventive



Each of our facilities has a safety pillar board like the one shown here in Danville, Virginia, that workers can refer to for safety policies and procedures.

OUR PERFORMANCE

screenings in addition to medical conditions. The dental plan also provides preventive care, and our vision coverage provides routine vision exams and contacts or glasses. The coverage also provides LiveHealth Online access, which offers online visits for medical and psychological matters. There is zero copay for medical visits. Global Fit and other health and wellness type programs provide employees discounts. All employees have access to an employee assistance program which provides referrals and counseling for a wide array of personal and family concerns. In Canada, Portugal, and India, we offer non-occupational medical health services, and we offer dental and vision services in Canada and Portugal. 403-6

Our non-COVID-19 related safety challenges continue to be integrating recent acquisitions into the IPG system, normalizing recordkeeping practices across all sites, and implementing our digital safety platform, which is scheduled for roll out in 2021.

f

Employee Experience

Our employees are our most valuable asset



An IPG Midland, North Carolina employee adds to a batch of threaded bobbins while measures are in place to ensure a safe work environment despite the pandemic.

INTERTAPE POLYMER GROUP INC

OUR PEOPLE

2020 was a unique year, and IPG faced the challenges presented by COVID-19 along with the rest of the world. At IPG, as with most companies, our challenges were two-fold: keeping our employees safe and meeting our customers' demands for our products.

In all cases, employee safety came first. We put safety measures in place to keep our employees healthy and help them meet the personal challenges they faced if they or a loved one became ill or their childcare options became restricted. We instituted unlimited paid sick leave in the U.S. for certain COVID-19related reasons, facilitated remote working where feasible, and implemented extensive cleaning and safety measures in our facilities. We balanced production runs and inventory with frequent demand planning by product line, evaluated each product line to determine if its manufacture was "essential" under the applicable guidance of local government on a facility-by-facility level, and developed increased communication around the steps we were taking to address the challenges we were facing. A COVID-19 online portal provided consistent communication, access to CDC-approved cleaning materials and procedures, and updated policies and guidelines. We further developed plans to assist in responding to COVID-19 exposures.

The totality of these efforts has proven successful. While we have had several hundred COVID-19 cases among our employees, at the end of 2020, we had no cases originating from our workplace.

Our facilities have remained on line to the extent permitted under applicable law, and have met our customers' demand for our products. We are proud of how we handled this challenge. Through a Kids Draw COVID-19 Poster Challenge, our employees' children created posters that now hang throughout our facilities, reminding our employees to be safe.

OUR PLANET

Overview

Our HR group, headed by the Senior Vice-President, Human Resources, is responsible for safety, recruiting, engagement, culture, development, and total rewards. Numerous HR policies guide these efforts, including a new paid personal time off policy developed in 2020 that will be implemented in 2021. **103-2**

Education, Training, & Development

Education, training, and development programs are standardized where appropriate but designed to reflect regional and operational differences as needed. New hire, IT security, and safety training are offered in all regions. In 2020, we continued training our employees on our Code of Business Conduct and Ethics (Code of Conduct) and initiated LSW and core leadership training for our supervisory employees. This training provides our expectations for leaders in our organization and will continue in 2021. Other training types—including first aid training, fire extinguisher training, workplace hygiene, hazard communication training, on the job training, forklift training, and leadership training, among other topics—are also provided. IPG does not track the average hours of training per employee. 404-1; 404-2

In 2020, approximately 55% of our workforce received a performance review, as shown on the next page. 404-3

OUR PRODUCTS

Employee Satisfaction & Engagement

OUR PROFILE

Our employees are our most valuable asset, and their feedback is critical to our success. In 2020, we assessed the results from an employee engagement survey conducted in 2019. We developed action plans, and tracked, corrected, and closed items, communicating the steps taken back to the employees. In 2021, we are exploring a shorter, more targeted survey to supplement our learnings.

Employee Retention & Benefits

We offer comprehensive and competitive benefits to attract and retain talented employees. Benefits provided to full-time employees working over 30 hours per week may include health insurance, life insurance, disability insurance, retirement plans, paid leave, vacation, sick time, personal time, and tuition assistance, although offerings vary by location and country. In India, health insurance and retirement, transportation, and meal benefits are currently provided, and starting in 2021, accidental death life insurance and short-term and long-term disability will also be offered. **401-2** IPG has not established minimum notice periods for operational changes but provides as much notice as commercially reasonable. In certain regions, including Canada, laws dictate the notification required; in the U.S., we follow collective bargaining agreements or the WARN Act. 402-1 Transition assistance is offered through an outside partner for employees in the United States not terminated for cause and not due to retirement. While assistance levels can vary based upon position, typical benefits include resume assistance, job search assistance and career coaching. This benefit is offered free of cost to the departing employee and has proven a successful resource for former IPG employees. 404-2

Parental Leave

Laws in Canada and Portugal establish parental leave requirements for both parents, while India provides leave for only female employees. In the U.S., parental leave is allowed under the Family Medical Leave Act, and short-term disability benefits provide income for the birth mother. For the father or adoptive/foster parent, this will mean unpaid but job-protected leave. IPG has programs to support breastfeeding mothers. In 2020, employees entitled to do so took parental leave in the United States, India, Canada, and Portugal. **401-3**

Health & Wellness

IPG provides Health & Wellness benefits to all employees, including employee assistance programs, at no charge. We promote wellness through a continuous campaign around a selected topic, such as cancer awareness, heart health and suicide prevention. In 2020, we expanded our focus on wellness, with weekly wellness communications provided company-wide. Additionally, wellness emails were sent weekly to all employees with email access in North America with a selected topic of the week. These emails were quick reads and visuals focused on physical and mental wellness. This trend continues in 2021.

OUR PLANET

NEW EMPLOYEE HIRES AND EMPLOYEE TURNOVER, 2020 - 401-1							
	NEW	HIRES	TURNOVER				
MALE	604	82%	677	19%			
FEMALE	137	18%	175	5%			
UNDER 30	309	42%	326	9%			
AGE 30-50	345	47%	342	9%			
OVER 50	87	12%	184	5%			
UNITED STATES	516	70%	461	13%			
CANADA	79	11%	130	4%			
EUROPE	27	4%	25	1%			
INDIA	119	16%	236	7%			

PERFORMANCE REVIEW, 2020 – 404-3 Total Number of Performance Reviews conducted in 2020: 1972								
BY GENDER	MALE	FEMALE						
% CONDUCTED	81%	19%						
EMPLOYEE CATEGORY	HOURLY	SALARIED						
% CONDUCTED	46%	54%						
% BY GENDER	41% (M) 4% (F)	39% (M) 15% (F)						

PARENTAL LEAVE TAKEN IN 2020, BY COUNTRY - 401-3								
	ELIGIBLE MALES	ELIGIBLE Females	MALES LEAVE	FEMALES LEAVE	MALES RETURING	FEMALES Returing		
US	1,822	523	16	5	15	5		
INDIA	438	9	0	0	0	0		
CANADA	442	222	6	4	4	0		
EUROPE	112	19	5	0	5	0		

OUR PEOPLE

OUR PERFORMANCE

Inclusion & Diversity

Learning about and growing our diversity



Employees gather at our Danville, Virginia facility for a Safety GEMBA walk, a structured review of safety in their workplace. (Taken before COVID-19 protection procedures.)

OUR PEOPLE

We believe that diversity enriches our performance and products, the communities in which we live and work, and the lives of our employees. Aligned with our corporate values, our approach to inclusion and diversity (I&D) is people-centric, considering our employees and growing diversity in our communities and global marketplace. We strive to create a diverse, global workforce that represents the communities in which we operate. Our Commitment to I&D and our Board Diversity Policy are available on our website. 103-1

Diversity of governance bodies and employees 405-1						
GENDER BREAKOUT OF BOD: 3 women out of	EMPLOYEES BY AGE, TOTAL NUMBER AND PERCENT					
11 members		2020	2019			
1 member in 30–50 10 members over 50	UNDER 30	625, 17%	694, 19%			
GENDER BREAKOUT OF EMPLOYEES: (Same in 2019 and 2020)	30-50	1,712, 48%	1,655, 46%			
22% female 78% male	OVER 50	1,262, 35%	1,254, 35%			

OUR PLANET

In 2020, after events in the United States increased attention toward racial injustice, our Chief Executive Officer and President sent a statement to all employees reminding them of our statement and commitment to inclusion and diversity. We include I&D under our People and Communities SVN, of which the Senior Vice-President, Human Resources is executive sponsor. Our efforts currently are focused on creating the training and development plans for all leaders in our organization.

OUR PERFORMANCE

We expect all employees to help foster and develop a respectful and equitable work environment that allows room for individuals of varying walks of life to feel welcome. We have zero-tolerance for discrimination of any kind. Anyone with concerns about our inclusion and diversity can speak with their manager, human resources, or, if necessary, report anonymously through our business conduct and ethics hotline. **103-2**

SUSTAINABILITY REPORT 2020 26

Human Rights & Labor Standards

Protecting human rights and standing against forced labor

> Our Discrimination. Harassment. and Retaliation Prevention Policy, supported by our Code of Conduct, states our firm commitment to provide equal opportunity in all aspects of employment and that we will not tolerate illegal discrimination or harassment of any kind. We strive to create a diverse, global workforce that represents the communities in which we operate.

As signatories to the Compact, we have publicly committed to: support and respect the protection of internationally proclaimed human rights; ensure we are not complicit in human rights abuses; uphold the freedom of association and the effective recognition of the right to collective bargaining; support elimination of all forms of forced and compulsory labor; the effective abolition of child labor; and the elimination of discrimination in respect of employment and occupation.

OUR PEOPLE

Our *Human Rights Policy* establishes our commitment to conduct business with honesty and integrity in all our operations throughout the world. The policy commits IPG to comply with all applicable laws, regulations, treaties and to treat all people with dignity and respect. It includes a statement regarding ethical business conduct, protection of workers' rights, equal opportunity, compensation, and indigenous people. The Senior Vice-President, Human Resources, oversees human rights issues, supported by Human Resources Managers and operating site personnel.

IPG further supports eliminating all forms of forced, bonded or compulsory labor and strengthening our employees' freedom of association. We believe that people should choose whether to work, not be compelled due to force or threats. We prohibit the use of prison labor, forcibly indentured labor, bonded labor, slavery or servitude. IPG condemns all forms of exploitation of children, and IPG does not recruit child labor.

Several IPG customers conduct social audits of their suppliers. Third parties conduct these social audits. The human rights topics covered include child labor and hiring procedures, the hours of work and overtime, wages and benefits, disciplinary action, termination and retrenchment, anti-discrimination, harassment and abuse, freedom of association and grievance procedures. In the last three years, 5 of our 28 manufacturing sites, or just under 20%, of our sites have undergone these reviews. All five sites are in the United States. 412-1

Non-Discrimination

In addition to the Code of Conduct, IPG maintains a separate Discrimination, Harassment, and Retaliation Prevention Policy, further detailing IPG's intolerance for discrimination, harassment, and retaliation. IPG is committed to providing a work environment free of harassment based on any protected characteristics. We promptly investigate all incidents of discrimination and handle them appropriately. The status of incidents and actions taken are considered confidential and are not reported. 406-1

OUR PERFORMANCE

While we did not conduct dedicated human rights training in 2020, we did undertake training on our *Code of Conduct*, which includes human rights components. We do not track training hours at the corporate level. **412-2** In 2020, we began incorporating into our supplier contracts the expectation that suppliers will abide by the Compact's commitments, even if they are not signatories themselves. 412-3 Regarding child labor, forced or compulsory labor, or limits to freedom of association or collective bargaining, we do not consider any of our operations at risk. However, we acknowledge that at least one of the countries in which we have manufacturing operations is considered at risk for human rights concerns. 407-1; 408-1; 409-1

IPG has entered into collective bargaining agreements with a subset of our operations. Collective bargaining agreements are in place for approximately 23% of employees in North America; outside of the U.S., collective bargaining agreements cover 12% of employees. 102-41

i

f

OUR PLANET

Supply Chain Management

Collaborating with suppliers to ensure safer products



Supply Chain is the direct result of production. Here, employees in Danville, Virginia survey the daily production schedule. (Taken before COVID-19 protection procedures.)

INTERTAPE POLYMER GROUP INC

As with most manufacturing organizations, our supply chain is extensive, and our impacts extend to how and where we procure the materials needed for our operations.

OUR PEOPLE

We procure custom-designed manufacturing equipment from manufacturers located in the U.S., Western Europe, and Asia and primary raw materials, including resins, rubber, adhesives, paper, additives, color concentrates, and reinforcements, along with lesser amounts of several other materials, primarily from North America. However, these can occasionally be sourced from outside North America, as well. We estimate that in the EU, Asia, and North America, 2%, 9%, and 89% of our materials, respectively, are sourced from the same region as the operating facility using the materials. 204-1

Our supply chain includes approximately 700 raw material and packaging suppliers representing an annual procurement spend of approximately \$465 million.* 102-9 The Senior Vice-President, Supply Chain and Global Sourcing oversees supply chain operations, supported by the Director, Global Souring, and an extended team that incorporates both Corporate oversight and local purchasing expertise. **103-2**

Beginning in 2018, we partnered with Greensoft to start the process of understanding the materials present in our raw materials from each of our suppliers and ensuring that we were compliant with evolving global environmental regulations. In 2019, we partnered with McDonough Braungart Design Chemistry (MBDC) to begin our C₂C journey. In 2020, we began requiring that our new vendors recognize IPG's participation in the Compact as part of their contracting process. In 2020, we entered into a relationship with EcoVadis to measure and share our report card and develop our roadmap for the next steps for further improvement.

of our suppliers but are exploring steps to understand better the risk for child labor, forced or compulsory labor, or limits to freedom of association or collective bargaining in our supply chain. 407-1; 408-1; 409-1 IPG has not engaged in verification or conducted social or environmental audits of product supply chains or suppliers. 308-1; 414-1

OUR PERFORMANCE

Additionally, we expect all suppliers to adhere to our *Code of Conduct* and the California Transparency in Supply Chains Act (Transparency Act). We include these expectations in all formal supplier contracts and post such requirement on the IPG website. The *Code of Conduct* contains policies requiring compliance with all applicable laws. Through our contracts, vendors and suppliers further certify that products supplied to IPG comply with the laws regarding slavery and human trafficking of the countries where they are doing business. We have not conducted human rights assessments

* Excludes Better Packages and Nortech

OUR PROFILE

OUR PRODUCTS



IPG employees volunteer at a community food bank. Early in the pandemic, we identified food insecurity was a need of our local communities.

Community Stewardship

Caring for employees, families, and communities

OUR PEOPLE

Stewardship speaks to the profound care IPG takes for the communities in which we operate. Our communities are the home we share with our employees, their families, and those around them. Our highest priorities are related to children and wellness, vital to thriving communities. 103-1

We take a people-centric approach that starts with our employees and their understanding of community concerns. Whether through volunteering or donations, we strive for meaningful action to make a positive difference in people's lives. Each facility's budget includes funding for local philanthropy and programs, and we support all our facilities to engage in community stewardship. The Human Resources Managers track efforts and outcomes at each facility. We have yet to assess whether our facilities have any significant actual or potential negative impacts on local communities. 103-2, 413-1, 413-2

In 2020, our People and Communities SVN developed giving and volunteering practices and began to create an enterprise-level view of our efforts in communities that will inform centralized, strategic guidance. Many of our legacy sites are deeply involved with charitable giving and community volunteering and have been for years. We are currently working to integrate this part of our culture throughout our global facilities, including our more recent acquisitions. The People and Communities SVN, supported by the HR team, is helping lead these efforts.

With COVID-19 dramatically upending lives, our focus on children and wellness took on a new emphasis. We reimagined our programs and rallied to satisfy crucial needs in our communities. IPG made charitable donations, including to the Indian Prime Minister's National Relief Fund. Employees donated

OUR PLANET

Food bank matching campaign: Early in the pandemic, we identified that food insecurity was a concern in many communities. We organized our first-ever company-wide virtual food drive in which employees were able to make online donations to approved food banks associated with each location. Employees donated, and IPG matched those donations at 100 percent.

Red Cross donation: In support of the Nova Scotia community after the tragic mass shooting in Truro in April 2020, IPG donated to the Canadian Red Cross.

Midland park cleanup: Recognizing the increased importance of their local park, IPG employees in Midland, North Carolina, organized a clean-up of that park.

Danville bike donation: In 2020, the Danville facility donated more than 20 bicycles to the local Boys and Girls Clubs, the 4th consecutive year that Danville has partnered with the Boys and Girls Clubs to impact the community.

pandemic: Knowing that the families of many of our hourly employees in India do not have easy access to sufficient amounts of soap or hand sanitizer in their homes, IPG developed a program to provide employees soap, hand sanitizer, and protective masks to take home for their families use.

Fighting child abuse and neglect: IPG's facility located in Marysville, MI, raised money for the "Community Roofsit" in Port Huron, Michigan, donating to the Child Abuse and Neglect Council, a nonprofit organization to prevent child abuse in St. Clair County. IPG employees raised funds matched 100% by IPG for this organization.

food, physical goods, and volunteer hours to several causes.

Providing protection in the face of the

OUR PRODUCTS

OUR PROFILE

Raising funds and awareness for women's

health: Despite the cancellation of most community walks due to COVID-19, IPG raised funds and awareness for women's health month in October. IPG donated \$10 to the American Cancer Society or *Canadian Cancer Society* for every female IPG employee reported to have or scheduled a mammogram or annual physical. We decided to extend our donation and did the same for men who reported to have or scheduled a regular physical.

Movember[®] Foundation donation: We participated in our annual men's health awareness and fundraising. IPG donated for each employee who grew a mustache or beard throughout November, in addition to cash raised in a silent auction. A virtual reveal showcased this year's contestants.

Upholding our support of The Boys and Girls Clubs of Sarasota County: There was no regatta nor a steak and burger event in 2020 due to COVID-19. Instead, we donated funds to The Boys and Girls Clubs of Sarasota County. Employees further contributed to a holiday toy drive, and IPG purchased any remaining items to ensure that every holiday wish was fulfilled.



As part of a group of volunteers, IPG's Rosanne Raap, made face coverings for the local Manatee County Sheriff's Department. IPG employee Nolan Line (pictured at left), and his wife, Tammi, sewed over 1,500 face coverings for Sarasota & Manatee County, Florida frontline workers and donated to local hospitals, fire & police departments, and correctional facilities. IPG's Tyler Neill 3D-printed face shields for a local children's hospital and nursing home in Georgia. When Tyler learned the nursing home had no face shields and over 100 employees to protect against COVID-19, he started this amazing at-home operation.

IPG's facility in Danville, Virginia, in association with God's Pit Crew, was able to help deliver COVID-19 resources to New Jersey, Tennessee, Virginia, and Connecticut. In addition, we were pleased to donate boxes to assemble 500 meals for the homeless and needy in Roanoke, Virginia.

IPG Employees Serve Their Communities by Making PPE at Home

IPG Giving Back During COVID-19 Pandemic

OUR PRODUCTS

Stakeholder Engagement

Engagement helps us have an impact where it matters most



Our employees are our most valuable asset and among the stakeholders who help to shape our sustainability journey. These Danville, Virginia employees give a thumbs up.

OUR PEOPLE

Our engagements with stakeholders help to shape our sustainability journey. **IPG** defines stakeholders consistent with the GRI: as entities or individuals, we can reasonably expect to be significantly affected by our activities, products, or services, or whose actions we can reasonably expect to affect our ability to implement strategies or achieve objectives. 102-42

STAKEHOLDER GROUPS* General description	METHODS OF ENGAGEMENT (Including, but not limited to)
CHARITABLE ORGANIZATIONS Registered charities with financial transparency supported through IPG's community stewardship activities	 → Financial support → Employee volunteering → Donation of time and products
COMMUNITIES The communities that are home to our facilities and where our employees live	 → Open houses → Sponsorship of local events → Participation in local chambers of commerce
CONSUMERS People who interact with our products	 → Product labeling → Social media → Website contact form

* Groups in chart satisfy 102-40 and topics meet 102-44

OUR PERFORMANCE

Our approach to stakeholder engagement considers the guidance of our *Code of Conduct* and other specific policies. The frequency of engagement depends on each stakeholder group and is appropriate to the nature of the relationship. 102-43

Our stakeholders include customers, business partners, employees, investors, and shareholders, as well as various community, third-party, and government groups, as outlined (in the chart that follows). In 2020, we considered each of these stakeholder groups and their topics of interest in our materiality assessment (see page 10), which informed this report and our disclosures in our proxy statement. 102-44

TOPICS OF INTEREST*

(INCLUDING, BUT NOT LIMITED TO)

Community stewardship, stakeholder engagement, partnerships and collaborations, governance, code of conduct, data security, economic performance

Community stewardship, stakeholder engagement, partnerships and collaborations, governance, code of conduct, data security, economic performance

Product design and innovation, product performance, circular economy, product material health, governance, code of conduct, data security, economic performance, business continuity

OUR PROFILE

f

OUR PRODUCTS

OUR PEOPLE

OUR PLANET

STAKEHOLDER GROUPS* General description	METHODS OF ENGAGEMENT (Including, but not limited to)	TOPICS OF INTEREST* (Including, but not limited to)	STAKEHOLDER GROUPS* General description	METHODS OF (Including, but not
DISTRIBUTION OR RETAIL CUSTOMERS Customers that purchase products from IPG and resell or "distribute" them to other customers, usually in a specific market	 → Sales processes for our product → Supply around the bundle and the market → Marketing support → Training support → End-user trials/New 	Product design and innovation, product performance, circular economy, product material health, governance, code of conduct, data security, economic performance, business continuity	INDUSTRY ORGANIZATIONS, AND OTHER NGO'S Industry associations, consisting primarily of trade associations for the markets served by IPG	 → Trade shows conferences → Membership leadership p → Local, region national even
	 product trials → Trade show booth presence → Customer appreciation events at trade shows → Social media 		SHAREHOLDERS AND THE IPG INVESTOR COMMUNITY Individual and institutional investors as well as our credit	 → Annual Rep Sustainabili → Annual shar meeting → Investor me → Roadshow e
EMPLOYEES The IPG team of employees	 → Newsletters → Quarterly videos → Variety of social media → Employee training → Town halls → Employee engagement 	Product design and innovation, product performance, circular economy, product material health, operations, energy and climate, water, waste, worker safety, education, training and development, inclusion and diversity	providers	→ Press releasion
	 → Employee engagement activities → Surveys → Union interactions 	development, inclusion and diversity, employee engagement, human rights, and labor standards, employee experience, community stewardship, stakeholder engagement, partnerships and collaborations, governance, code of conduct, data security, economic performance, business continuity	VENDORS - OTHER Vendors that provide components, services, supplies, products, and equipment to support our operations or offices and items that we offer for resale.	 → Contracts → Routine bus communica
GOVERNMENT AND REGULATORS Country, State, and Local Governments; elected officials and their representatives	 → Regulatory filings → Public reporting → Product labeling → Proxy Circular 	Operations, energy and climate, water, waste, worker safety, human rights and labor standards, stakeholder engagement, partnerships and collaborations, governance, code of conduct, data security, economic performance, business continuity	VENDORS - RAW MATERIAL SUPPLIERS Vendors that supply the raw material components of the products we produce	 → Monthly/Quameetings → Annual busi → Routine busic → Routine busic → Senior manimeetings → Collaborativ → Joint develor → Negotiation

* Groups in chart satisfy 102-40 and topics meet 102-44

01	U	R	Ρ	Е	R	F	0	R	Μ	A	Ν	С	Е
----	---	---	---	---	---	---	---	---	---	---	---	---	---

MENT	TOPICS OF INTEREST* (Including, but not limited to)
	Product design and innovation, circular economy, product material health, stakeholder engagement, partnership and collaborations, governance, code of conduct, data security, economic performance, business continuity
nual	Product design and innovation, product performance, circular economy, product material health, operations, energy and climate, water, waste, worker safety, employee experience, inclusion and diversity, human rights and labor standards, community stewardship, stakeholder engagement, partnerships, and collaborations, governance, code of conduct, data security, economic performance, business continuity
	Product design and innovation, product performance, circular economy, product material health, code of conduct, data security, economic performance, business continuity
ining	Product design and innovation, product performance, circular economy, product material health, operations, energy and climate, water, waste, worker safety, employee experience, inclusion and diversity, human rights and labor standards, community stewardship, stakeholder engagement, partnerships, and collaborations, governance, code of conduct, data security, economic performance, business continuity

i

Partnerships & Collaborations

Working together for more impact



Employees survey finished goods at the Regional Distribution Center in Danville, Virginia the first IPG property to receive the U.S. EPA's ENERGY STAR signifying superior energy efficiency.

OUR PEOPLE

IPG subscribes to externally developed economic, environmental, and social charters, principles, and other initiatives that align with our sustainability efforts. 102-12

United Nations Global Compact: IPG signed the Compact in December 2019 and assessed our adherence to the Compact's Principals in 2020. Since completing, we have taken steps to adopt the ten principles governing human rights, labor, environment, and anti-corruption as described in the related sections of this report.

Association of Plastics Recyclers (APR)

Demand Champion: IPG signed APR's Demand Champion Commitment letter signifying our support of including increased post-consumer recycled content in our products. APR Recycling Demand Champions help drive the market demand for mixed residential plastics, in turn, driving investment, increasing supply, and producing more high-quality PCR.

U.S. EPA America Recycles Pledge Signatory:

Signatories agree to join others who have signed the pledge to work toward a more resilient materials economy. By signing the pledge, IPG is signaling our support to act with other pledge signatories to improve America's recycling system.

EPA ENERGY STAR: An ENERGY STAR Industrial partner since 2009, IPG is a 2020 Partner of the Year-Sustained Excellence for ongoing contributions to reducing harmful carbon pollution through superior energy efficiency efforts. For more information, see the *Energy & Climate* section on page 37.

EPA SmartWay: IPG participates in EPA's SmartWay Transport Partnership, which helps companies and organizations achieve their freight supply chain sustainability goals by providing complimentary credible tools, data, and standards for measuring, benchmarking, and improving environmental performance. See page 39 for more details about our work with SmartWay.

IPG is proud to partner with How2Recycle to make it easier for consumers to understand how to recycle our products. How2Recycle is a voluntary, standardized labeling system that communicates recycling instructions to the public. See the *Product Design & Innovation* section of this report on page 13 for details.

OUR PERFORMANCE

Sustainable Packaging Coalition/How2Recycle®:

Consortium for Waste to Syngas Circularity

(CWSC): IPG is a founding member of CWSC, a group that envisions a world without waste, in which waste is treated as a valuable resource. The Consortium's mission is to transform the recycling infrastructure through the advancement of economically sustainable waste to syngas technologies. Learn more about CWSC at *wastecircularity.org*.



f

OUR PRODUCTS

MEMBERSHIPS OF ASSOCIATIONS - 102-13

IPG maintains corporate memberships in various industry or other associations and national or international advocacy organizations, including:































MANUFACTURING LEADERSHIP <u>COUNCIL</u>



AMERIPEN[®]











i













SUSTAINABILITY REPORT 2020

f

OUR PEOPLE

OUR PLANET

Our Planet

The planet faces significant challenges, from climate change to water quality and availability, to accumulating wastes in our environment. At IPG, we recognize these challenges, and we are confronting them. We have set goals to reduce water use, energy use, carbon emissions and improve our products' environmental profile. We are actively working to redesign our products to reduce their footprint and achieve more circular manufacturing processes. While we recognize we have a long way to go, committing to the desired result is the beginning of the journey, and we are excited to realize our goals.







OUR PRODUCTS

Operations

Managing our operational impacts



Solar collectors installed at our facility in Porto, Portugal, are among our first major renewable energy projects and demonstrate our commitment to renewable energy.

INTERTAPE POLYMER GROUP INC.

OUR PEOPLE

IPG operates 28 facilities in the U.S., Canada, Portugal, and India, that produce a variety of paper and film-based pressure-sensitive and water-activated tapes, polyethylene and specialized polyolefin films, protective packaging, engineered coated products, and packaging machinery for industrial and retail use. Our corporate offices, machine assembly, and distribution sites also contribute to our operational footprint.

Environmental performance across our operational footprint is overseen by the Senior Vice-President, General Counsel, and Corporate Secretary reporting to the Chief Executive Officer and President.

In 2020, we revised our IPG Environmental Policy_ to align with our vision of embracing sustainability and driving continuous improvement. The policy guides our operations and includes commitments to continual improvement, compliance with environmental laws, regulations, and other applicable requirements, conservation of natural resources, assessment of operational impacts and the systems used to manage them, employee training and education, and transparency, as well as other items. Key successes and challenges in 2020 were largely tied to COVID-19 and the challenges presented with needing to manage our operations with the minimum number of physically present employees at our locations.

Our Operational Footprint SVN's mission is to eliminate the concept of waste in its broadest terms. In 2020 the team, headed by the Director, Corporate Energy, reporting to the Senior Vice-President,

OUR PLANET

As discussed in the Approach to Sustainability Bridge to Excellence IPS section of this report, 15 of our 28 operating facilities have implemented the IPS, an ISO-based management system, and we plan to implement the IPS system at all other facilities-the majority of which are recent acquisitions. As of 2020, three of our operating facilities, Danville, VA (Manufacturing), Danville, VA (RDC), and Daman, India, are ISO 14001 certified.

SI SP

OUR PERFORMANCE

Operations, worked to establish benchmarks, set targets, and develop data collection processes to measure our progress. Our public commitments are to reduce water consumption by 25%, energy intensity by 25%, and CO2 emissions by 30% by 2030 (using 2019 as our baseline year). We are exploring goals to reduce waste to landfill and VOC emissions. An IPG Sustainability Summit held in October 2020 provided an opportunity for each of our operating facilities to share successes and challenges and maximize learning across our operations.

IONCOMPLIANCE - 307-1				
	2020	2019	2018	
DTICE OF Colations	3	3	3	
NES	\$43K	0	0	
GNIFICANT Pills	0	0	0	

OUR PRODUCTS



During an Energy Treasure Hunt, workers at our Danville, Virginia facility identified low- or no-cost energy savings opportunities with the potential to save a thousand tons of greenhouse gas emissions.

Energy & Climate

Putting our energy plan in action

We see the effects from climate change worldwide, from more intense storms to changing weather patterns. World leaders have acknowledged the challenge, and at IPG, we have as well. In 2020, we joined REBA, the Renewable Energy Buyers Alliance, a group of large, clean energy buyers, energy providers, and service providers working with NGO partners to unlock the marketplace for nonresidential energy buyers, enabling a more rapid transition to a zero-carbon energy future.

IPG's energy efficiency efforts began over fifteen years ago, and we have made significant progress since then. Our *Energy Policy*, updated in 2020, commits the Company to reduce energy intensity by 2.5% per year (25% by 2030) and CO2 emissions by 3% per year (30% by 2030). IPG's Sustainability Pillar Team measures progress towards the goals, identifies viable projects, and provides a forum for identifying best practices. Since we established this goal in 2020, and using 2019 as the baseline year, we have reduced our energy intensity by 7.16% and our CO2 emissions by 3.67%. 103-2; RT-CP-110A.2

To achieve these goals, IPG maintains an Energy Action Plan (EAP) that sets out one-and five-year company-wide energy goals and identifies projects to help us meet those goals. Facility progress is reported weekly by a manager at each facility responsible for its energy use, and the Sustainability Pillar Team reviews and updates the plan monthly. An annual IPG Energy and Sustainability Summit, held virtually in 2020, allows for sharing successes and challenges, and recognizing accomplishments.

OUR PLANET

→

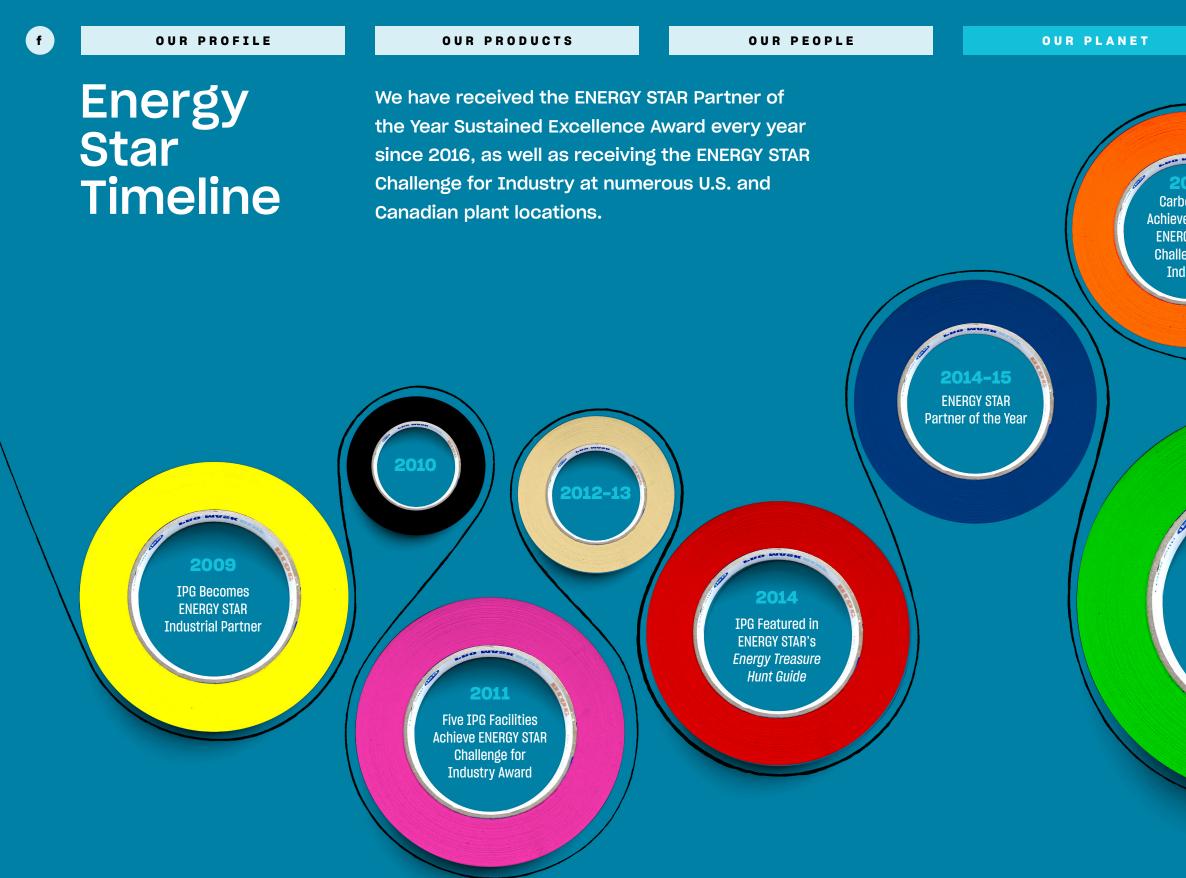
Notable accomplishments in 2020 include:

- → Receiving the 2020 ENERGY STAR Partner of the Year award (6th year in a row).
- → Earning the first ENERGY STAR certification at the Danville Regional Distribution Center.
- → Achieving the ENERGY STAR Challenge for Industry at the Danville stretch film operation by reducing energy intensity by more than 21 percent within four years from a 2015 baseline year.
- → Conducting energy treasure hunts at Tremonton, Chicago and Danville. In total, IPG has conducted 18 treasure hunts at various facilities, which have engaged 250 individuals and identified more than \$2.3 million in potential savings since we adopted the approach in 2013.
 - Obtaining ISO 50001 certification in Truro, Nova Scotia. Maintaining partnerships with SmartWay and UPS **Carbon Neutral.**

In 2020, these efforts resulted in:

- → A 7.03% decrease in direct (Scope 1) energy use and a 1.95% decrease in indirect (Scope 2) energy use from 2019 to 2020.
- \rightarrow A 7.16% reduction in energy intensity in 2020 compared to 2019, adding to the 3.7% reduction in energy intensity in 2019 compared to 2018.*
- → A 5.86% reduction in direct CO2 emissions and 2.19% increase in indirect CO2 emissions in 2020 compared to 2019.
- → A 2.79% reduction in carbon intensity in 2020 compared to 2019.
- → Savings of over \$441,000 in avoided energy costs in 2020 and approximately \$6.5 million since 2009.

* Reduction from 2019 to 2018 included only, Blythewood, Brighton, Cornwall, Carbondale, Danville. Delta, Marysville, Menasha, Midland, Tremonton and Truro



INTERTAPE POLYMER GROUP INC.

OUR PERFORMANCE



Carbondale Achieves Fourth ENERGY STAR Challenge for Industry

2020 Danville Distribution

Center Achieves the ENERGY STAR

2016-20

NO MAS

ENERGY STAR Partner of the Year Sustained Excellence Award

f

OUR PRODUCTS

TOTAL

RENEWABLE

NONRENEWABLE

TOTAL DIRECT ENERG

OUR PEOPLE

OUR PLANET

Y USE, IN	TERRAJOULES -	302-1	
	2020	2019	2018*
	739	794	719
	6	4	1
	733	790	718
RGY USE,	IN TERRAJOULE	S - 302-2	
	874	892	742
ATIO - 30	2-3		
	5.30	E 71	
	5.30	5.71	
RAJOULES	- RT-CP-130A.	1	
IMED	1,613	1,686	1,461
	100%	100%	100%
	<1%	<1%	<1%
RGY	6	4	1
IG EMISSI	ONS, IN CO2E M	ETRIC TONS - 30	5-1, RT-C <u>P-110A.1</u>
	37,474	39,807	36,173
	,	,	,
GHG EMIS	SIONS, IN CO2	E METRIC TONS -	305-2
	120,772	118,179	100,796
NSITY – 3	305-4		
	0.52	0.54	
ve and Kar	oli		



Capstone Polyweave Private Limited solar ectors installed at our facility in Karoli, India (shown above), and the FIBOPE solar collectors installed at our facility in Porto, Portugal, are IPG's first major renewable energy projects. The Daman, India facility installed a new rooftop solar array in November 2020. The annual generation of the solar facility is expected to be approximately 115,000 KWhr. We expect 81 MT of CO2e emissions reduction annually.

IPG is continuing to work on programs to improve the efficiency of our distribution network. Even though COVID-19 challenges may have slowed down the transportation network, we undertook to broaden our pool points across the country (grouping shipments for the initial portion of the trip) and reducing our footprint in the less-than-full-truckload (LTL) network, increasing logistic efficiency, and further reducing our overall impact on the planet. In 2020 the expanded use of pool points resulted in a savings of over 651,000 CO2 metric tons. We are planning on expanding this service to further reduce CO₂ emissions in 2021.

IPG has participated in EPA's SmartWay program since 2010. SmartWay data provided to IPG reported 28,492 metric tons of CO2 associated with upstream distribution in 2018 and 49,061 metric tons in 2019 (the increase is primarily due to increased sales volume and the acquisition of Polyair Inter Pack Inc., which took place in the third quarter of 2018). The SmartWay program has allowed us to partner with transportation providers who work with the EPA to enhance their supply chains' sustainability. We did realize a 21% decrease in the percent of total SmartWay miles from 2018 to 2019 primarily due to the acquisition of incumbent carriers. IPG also participates in the UPS Carbon Neutral Program. In 2020, UPS offset approximately 930 metric tons through its Carbon Neutral Program. 305-3 [1]

[1] EPA Smartway Program evaluates shippers compliance annually in Q4 for the previous calendar year. 2019 data is not available until late 2020 and is therefore not reported.

N TERRAJOULES 874 -3 5.30 RT-CP-130A.1 1,613	892 5.71
-3 5.30 RT-CP-130A.1	5.71
5.30 RT-CP-130A.1	
RT-CP-130A.1	
1,613	1 696
	1,686
100%	100%
<1%	<1%
6	4
NS, IN CO2E M	ETRIC TONS – 3
37,474	39,807
IONS, IN CO2E	METRIC TONS -
120,772	118,179
) 5 - 4	
0.52	0.54
i.	
	6 NS, IN CO2E M 37,474 IONS, IN CO2E 120,772 05-4 0.52

OUR PERFORMANCE

Waste

Moving all waste to raw material

OUR PRODUCTS

Waste does not exist in a circular economy, as every waste product is a raw material for another process. Our **Operational Footprint SVN has a mission** to eliminate the concept of waste and explore a wide variety of opportunities to meet that challenge.

IPG generates both hazardous and non-hazardous wastes during the manufacturing of our products. The vast majority of wastes are non-hazardous in nature. Impacts from our wastes could occur from spills or releases of liquid waste, or landfilling. Currently, our wastes are recycled, incinerated for waste to energy, or otherwise disposed of. 306-1

As discussed in the Our Products section of this report, IPG is making significant efforts to minimize the environmental impacts from our products, increase the use of renewable raw materials, and think about designing our manufacturing processes with a circular approach. Waste minimization efforts have been in place at IPG for years and have been extremely successful. We are currently exploring goals to reduce our waste-to-landfills. All waste generation is measured and tracked. We evaluate waste contractors when setting them up as vendors. **306-2**

Our waste generation and disposal activities in 2020 are shown in the adjacent table. **306-3**; 306-4; 306-5; RT-CP-150A.1

OUR PEOPLE

OUR PLANET

WASTE BY COMPOSITION, IN METRIC TONS - 306-3

WASTE BY COMPOSITION, IN METRIC	IONS - 306-3		
	WASTE GENERATED	WASTE DIVERTED	WASTE DIRECTED To DISPOSAL
HAZARDOUS WASTE	708	2	706
NON-HAZARDOUS WASTE	28,439	11,453	16,986
TOTAL	29,147	11,455	17,692
WASTE DIVERTED FROM DISPOSAL BY	RECOVERY OPERATIO	NS - 306-4	
	ONSITE	OFFSITE	TOTAL
HAZARDOUS WASTE			
PREPARATION FOR REUSE	0	0	0
RECYCLING	0	2	2
OTHER RECOVERY OPERATIONS	0	0	0
TOTAL	0	2	2
NON-HAZARDOUS WASTE			
PREPARATION FOR REUSE	0	30	30
RECYCLING	0	11,423	11,423
OTHER RECOVERY OPERATIONS	0	0	0
TOTAL	0	11,453	11,453
WASTE DIRECTED TO DISPOSAL BY DIS	SPOSAL OPERATIONS	, IN METRIC TONS -	306-4
	ONSITE	OFFSITE	TOTAL
HAZARDOUS WASTE			
INCINERATION (W/ ENERGY RECOVERY)	0	558	558
INCINERATION (W/O ENERGY RECOVERY)	0	147	147
LAND FILLING	0	1	1
OTHER DISPOSAL OPERATIONS	0	0	0
TOTAL	0	706	706
NON-HAZARDOUS WASTE			
INCINERATION (W ENERGY RECOVERY)	0	140	140
INCINERATION (W/O ENERGY RECOVERY)	0	48	48
LAND FILLING	0	16,794	16,794
OTHER DISPOSAL OPERATIONS	0	4	4
TOTAL	0	16,986	16,986

WASTE BY COMPOSITION, IN METRIC I	UNS - 306-3		
	WASTE GENERATED	WASTE DIVERTED	WASTE DIRECTED To DISPOSAL
HAZARDOUS WASTE	708	2	706
NON-HAZARDOUS WASTE	28,439	11,453	16,986
TOTAL	29,147	11,455	17,692
WASTE DIVERTED FROM DISPOSAL BY I	RECOVERY OPERATIO	NS - 306-4	
	ONSITE	OFFSITE	TOTAL
HAZARDOUS WASTE			
PREPARATION FOR REUSE	0	0	0
RECYCLING	0	2	2
OTHER RECOVERY OPERATIONS	0	0	0
TOTAL	0	2	2
NON-HAZARDOUS WASTE			
PREPARATION FOR REUSE	0	30	30
RECYCLING	0	11,423	11,423
OTHER RECOVERY OPERATIONS	0	0	0
TOTAL	0	11,453	11,453
WASTE DIRECTED TO DISPOSAL BY DIS	POSAL OPERATIONS	, IN METRIC TONS -	306-4
	ONSITE	OFFSITE	TOTAL
HAZARDOUS WASTE			
INCINERATION (W/ ENERGY RECOVERY)	0	558	558
INCINERATION (W/O ENERGY RECOVERY)	0	147	147
LAND FILLING	0	1	1
OTHER DISPOSAL OPERATIONS	0	0	0
TOTAL	0	706	706
NON-HAZARDOUS WASTE			
INCINERATION (W ENERGY RECOVERY)	0	140	140
INCINERATION (W/O ENERGY RECOVERY)	0	48	48
LAND FILLING	0	16,794	16,794
OTHER DISPOSAL OPERATIONS	0	4	4
TOTAL	0	16,986	16,986

	ONSITE
HAZARDOUS WASTE	
INCINERATION (W/ ENERGY RECOVERY)	0
INCINERATION (W/O ENERGY RECOVERY)	0
LAND FILLING	0
OTHER DISPOSAL OPERATIONS	0
TOTAL	0
NON-HAZARDOUS WASTE	
INCINERATION (W ENERGY RECOVERY)	0
INCINERATION (W/O ENERGY RECOVERY)	0
LAND FILLING	0
OTHER DISPOSAL OPERATIONS	0
TOTAL	0

Water

Understanding our water risk



The beauty of the Dan River in Danville, Virginia, encourages our efforts to focus on water conservation at those operations with water stress conditions

OUR PEOPLE

Water is a scarce resource in many parts of the world. In 2020, IPG completed a water risk analysis using the World Resources Institute Aqueduct tool to evaluate the status of water resources in the areas in which we operate and determined that seven of our operating facilities, or 27 percent, were in parts of the world considered to be at high or extremely high-water risk.

In 2020, we developed an *IPG Water Policy* that commits us to reduce water withdrawal by 25% by 2030, using 2019 as our baseline year, focusing on reductions at those operations with water stress conditions. To arrive at this goal, we worked with MBDC and our Operational Footprint SVN to identify a target that made sense for IPG, informed by benchmarking. IPG's Sustainability Pillar Team has the role of measuring progress towards achieving the water reduction goals, identifying projects, and providing a forum for identifying best practices. We made progress against this goal in 2020, with a 36.25 megaliter (6.37%) reduction in our water use, with 6.83 mega-liters of this reduction coming from facilities in water-stressed locations. 303-1

To assist in meeting this goal, we formed a water conservation team with representatives from the IPG manufacturing sites located in water-stressed areas and began the work to identify opportunities to reduce our water use. Several have already been implemented, including changing the time that solar panels at our Indian facilities are washed from day to evening, when evaporation from the day's heat lessens. Other actions taken by our manufacturing facilities involve installing chillers with closed-loop

OUR PLANET

OUR PERFORMANCE

cooling at some locations and developing a water conservation video to raise water conservation awareness among our employees at our Daman and Dahej sites.

Longer-term, we are cognizant of the risks operating in water-stressed areas present, including the availability of adequate and clean water supplies for our operations, our potential impact on water supplies in water-stressed regions, and the ability to discharge wastewater and meet discharge requirements. To manage these risks, IPG will implement continuous improvement programs to reduce water consumption, consider significant water users when identifying opportunities for improvement, and provide ongoing training for IPG employees on water conservation techniques. We also will consider performance in the design of new equipment and processes, along with modifications to existing equipment and processes for the facility, implement water conservation best practices and technologies at facilities expected to have the greatest water-related impacts, and implement projects that will positively impact local and supply chain water issues. 303-1; RT-CP-140A.2

OUR PRODUCTS

IPG purchases water for our operating sites in the United States and Canada from public service companies and tracks usage using utility reports. In Portugal, water is sourced from municipal water and groundwater wells, and in India, our four operating facilities obtain their water from a combination of municipal and groundwater sources. Our water usage (withdrawal) volume decreased 6.37% from 2019 to 2020, primarily due to capital projects and our water conservation efforts. **303-1**

OUR PROFILE

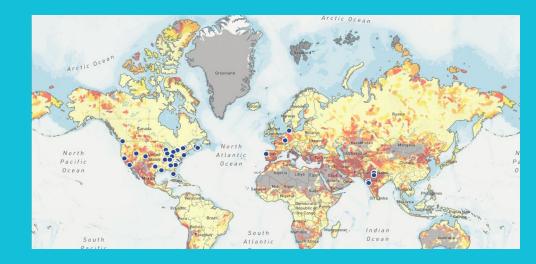
f

At all our operating facilities, wastewater is either captured and trucked offsite for disposal or discharged to the local publicly owned treatment works in accordance with applicable permits, discharge limitations, and regulations. **303-2** We do not track wastewater discharge volumes. 303-4 In 2020, we experienced two incidents of noncompliance associated with water quality permits, standards, and regulations **RT-CP-140A.3**.

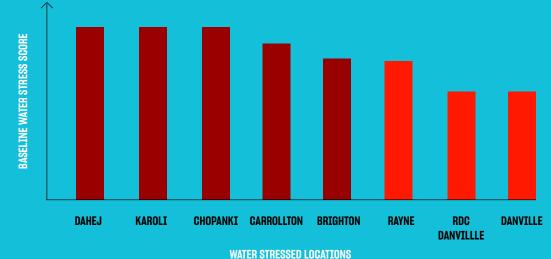
WATER USAGE, IN MEGALITERS* - 303-3; RT-CP-140A.1		WATER USAGE IN WATER STRESSED REGIONS - 303-3; RT-CP-140A.1				
	TOTAL	CITY WATER	GROUNDWATER	TOTAL	CITY WATER	GROUNDWATER
2020	533	481	52	116	73	43
2019	569	523	46	123	83	40
2018*	452	447	5			

* Excludes Maiweave and Karoli.

OUR PLANET



IPG Facilities in Water Stressed Regions



Water St	ress	
Low	Low- medium	Medium high
(<10%)	(10-20%)	(20-40%)
Arid an No data	d low water us a	e

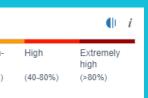
Source: WRI Aqueduct Tool

OUR PEOPLE

i

Water Stressed Regions





IPG's vision is to be the global leader in packaging and protective solutions. We consistently incorporate social and environmental impact into decision-making because we consider it essential to our business's success and profitability, while our <u>Code of Conduct</u> defines our commitment to doing business the right way. Despite the pandemic, we grew our business, demonstrated resilience, and how disciplined execution, and relentless focus on process and improvement could help us navigate short-term challenges for long-term business performance. We maintain data security and systems that support e-commerce and new demands for remote work.

OUR PRODUCTS

INTERTAPE POLYMER GROUP INC.

OUR PROFILE

Our Performance

OUR PLANET

OUR PEOPLE

OUR PERFORMANCE









Economic Performance

Our role in a prosperous world



IPG employees at our Midland, North Carolina facility perform a quality check. Quality is a cornerstone of product performance, in turn driving our economic performance.

OUR PEOPLE

IPG's vision is to be the global leader in packaging and protective solutions. IPG achieves its vision by empowering our talented employees who proudly represent IPG's values of passion, performance, integrity, and teamwork. Together, we drive a strategy to strengthen our product bundle, expand our global footprint, embrace sustainability, and drive operational excellence. Our vision reflects the link we see between our business activities and broader sustainable development, necessary for a future where people, planet, and profitable business can thrive. 103-1

The UN and World Economic Fund define this intent to prosperity as 'an ambition to ensure that all human beings can enjoy prosperous and fulfilling lives and that economic, social, and technological progress occurs in harmony with nature.' By embracing sustainability in our vision and strategies, and our commitment to developing safe, circular, and sustainable products, we make our intentions clear.

In accordance with International Financial Reporting Standards as issued by the International Accounting Standards Board, IPG prepares an annual report that includes management's discussion and analysis, that provides for a better understanding of our business, strategy, and performance, aswell as how we manage certain risks and capital resources. 103-2

OUR PLANET

Economic Value

One aspect of prosperity is wealth. Information on the creation and distribution of economic value provides a basic indication of how an organization has created wealth for stakeholders. A calculation of IPG's economic value generated and distributed (EVG&D) is below. 201-1

DI GE

EC DI Ор Be Ca Со


EC RE

OUR PERFORMANCE

Section 404 of the Sarbanes-Oxley Act of 2002 and the related rules and regulations of the U.S. Securities and Exchange Commission, as well as applicable rules and guidelines adopted by the Canadian securities regulators, require annual management assessments of the effectiveness of our internal control over financial reporting and a report by our independent registered public accounting firm to express an opinion on these controls based on their audit. 103-3

IRECT ECONOMIC VALUE (000'S) ENERATED: evenues.	\$1,213,000
CONOMIC VALUE (000'S) ISTRIBUTED: Derating Costs, Employee Wages & enefits, Payments to Providers of apital, Payments to Government by Duntry, and Community Investments.	\$1,186,000
CONOMIC VALUE (000'S) ETAINED: irect Economic Value Generated' ss 'Economic Value Distributed.'	\$26,000

OUR PRODUCTS



Should they arise, anyone can report concerns about unethical or unlawful behavior and the organization's integrity concerning tax via our Business Conduct and Ethics Hotline. Tax payments are reviewed along with our financials by our agency of record; see details provided in our 20-F. 207-2 IPG will file the fiscal year 2020 Master File report in Canada. Additional country by country reports including in India and Germany as prescribed by Action 13, Transfer Pricing Documentation, and Country-by-Country Reporting, are developed under the Organization for Economic Co-operation and Development/G20 Base Erosion and Profit Shifting Project. A list of IPG's various entities is available in our 20-F. 207-4

IPG employees at our Tremonton, Utah facility monitor production using HMI (Human Machine Interface) technology.

Financial Risks Related to Climate Change

Several risks and opportunities posed by climate change can generate substantive changes in operations, revenue, or expenditure. These include physical, regulatory, and reputational risks. A catastrophic loss of the use of all or a portion of one of IPG's key manufacturing facilities, workforce, or supply chain interruption due to extreme weather conditions, power outages, or a natural disaster (including fire, hurricane, flood, earthquake, extreme temperatures, flood, drought, typhoon, tsunamis), rising sea levels, climate change or otherwise, whether short or long-term, could have a material adverse effect. Concerns about the impact that packaging waste may have on the environment may drive regulatory or legislative changes and impact our reputation and our customers' purchasing behavior. We will continue to innovate to offset the risks associated with these changes and meet related market opportunities.

See the Our Planet section of this report for more about managing these risks within our operations. 201-2

Defined benefit plan obligations & other retirement plans

IPG has several contributory and non-contributory defined contribution plans and defined benefit plans for substantially all employees in Canada and the U.S. The assets of the defined contribution plans and funded or partially funded defined benefit pension plans are held separately from those of the Company in funds under trustees' control. Our practice is to fund at least the statutory minimum required amount for each defined benefit plan's plan year. We provide further details about how these funds are structured and maintained in our annual report. 201-3

Income Tax

IPG is subject to income taxation in multiple tax jurisdictions around the world. Accordingly, our effective tax rate fluctuates depending on the geographic source of earnings. Tax planning strategies that IPG implements from time to time can impact our effective tax rate. Income tax expense is recognized in each interim period based on the best estimate of the weighted average annual income tax rate expected for the full financial year. We include detailed information about income taxes, including our effective tax rate, in our annual report. The Vice President, Tax is accountable for compliance with the tax strategy and efforts to identify, manage, and monitor tax risks. Our approach is to comply with regulatory requirements and pay our fair share of taxes in the jurisdictions we operate. In this respect, the approach aligns with our business and sustainable development strategies. 103-2, 207-1

Governance

Embracing sustainability in our governance structure





SENIOR MANAGEMENT

SVN LEADERSHIP / SVN TEAMS

IPG EMPLOYEES

Our Board of Directors and management believe that the highest corporate governance standards are essential to effectively manage the Company and our economic, environmental, and social performance. We consistently incorporate social and environmental impact into decision-making because we consider it essential to our business's success and profitability.

IPG has an eleven-member board of directors, including the Chief Executive Officer and President of IPG. The Chairman of the Board of Directors is an independent director. All directors' biographies and tenure are provided in the Investor Relations section of our website. IPG added two new members to our Board of Directors in 2020. The directors' election is outlined in our Management Information Circular, which includes details of each member's skills and expertise. There are five chartered committees of the Board of Directors: Audit Committee, Nominating Committee, Executive Committee, Human Resources and Compensation Committee, and a new ESG Committee. Our Board of Directors plays a role in setting our purpose, values, and strategy. Copies of our Committee Charters and Corporate Governance Policies adopted by the Board of Directors are available in our website's Corporate Governance section. 102-18, 102-22, 102-23, 102-24, 102-26, 102-27

OUR PERFORMANCE

i

Our Board of Directors received quarterly reports from the executive level on economic. environmental, and social topics during 2020. The Board of **Directors reviewed** our 2019 sustainability report published in July 2020. 102-31, 102-32

In 2020, IPG hired a Vice-President, Sustainability, and we formed our ESG Committee made up of a subset of our Board of Directors. The charter was approved by the **Board of Directors in** March 2021.

Code of Conduct



OUR PRODUCTS

IPG's values, principles, standards, and norms of behavior are best expressed in our simple corporate mantra of "just do the right thing." Our Code of Conduct defines our commitment to doing business the right way. It sets out basic guiding principles that apply to all directors, management personnel, employees, business partners, and other stakeholders, regardless of location. 102-25; 103-1

Human Resources Managers at each location provide all new employees with either a written or electronic version of the *Code of Conduct*, currently available in four languages. Also, all salaried employees complete a new hire training module. IPG periodically holds training sessions for all directors, management personnel, and employees to promote compliance with laws and regulations, as well as IPG's policies and procedures. These policies and procedures include Anti-bribery and Foreign Corrupt Practices Act Policy, Insider Trading Policy, Whistleblower Policy, and a Discrimination Harassment and Retaliation Prevention *Policy*. The Senior Vice-President, Human Resources is responsible for communicating and training all governance body members, workers, business partners, and other stakeholders regarding the Code of Conduct. 103-2. 102-16

The Senior Vice-President, General Counsel, and Corporate Secretary, the Vice-President, Risk Management and Internal Audit, and the Chief Information Officer oversee compliance. IPG requires compliance with our Code of Conduct, Anti-bribery and Foreign Corrupt Practices Act Policy, California Transparency Act, and United National Global Compact in all consulting contracts and purchasing agreements.

IPG encourages employees to talk to supervisors, managers, HR, the legal department, or other appropriate personnel about observed illegal or unethical behavior, and when in doubt about the best course of action in a situation, free from retaliation. We expect employees to cooperate in internal investigations of potential misconduct. We maintain a confidential, third-party operated Business Conduct and Ethics Hotline where anyone can call seeking advice about ethical and lawful behavior and organizational integrity and report concerns about unethical or unlawful behavior and corporate integrity. Our Whistleblower Policy protects those who use it from retaliation for any good faith report. 102-17

Anti-Corruption

OUR PEOPLE

Bribes, kickbacks, and other illegal payments to or from any individual we conduct business with are strictly prohibited. The Vice-President, Risk Management and Internal Audit is responsible for overseeing anti-corruption efforts, including assessing all our operations and a third-party assessment of vendor compliance. IPG has determined that our operations in India are our only high-risk jurisdiction and engages a third party to conduct a multi-level screening process that includes compliance and background checks before working with any vendor, advisor, or consultant. IPG had no confirmed incidents of corruption during the reporting period. **103-2**, **205-1**, **205-3**

All directors, management personnel, employees, business partners, and other stakeholders receive anti-corruption communication via the Code of Conduct, which includes basic information and and requires compliance with the Anti-Bribery and Foreign Corrupt Practices Act Policy. 205-2

OUR PLANET

Anti-Competitive Behavior

IPG emphasizes compliance with all anti-competitive laws and regulations. Our Code of Conduct addresses the importance of compliance with these requirements. The Senior Vice-President, General Counsel, and Corporate Secretary is responsible for outside legal counsel training to educate employees on anti-competitive behavior laws and ensure compliance. **103–2**

We did not have any legal actions pending or completed during the reporting period related to anti-competitive behavior or violations. 206-1 Furthermore, IPG has not identified any material non-compliance with laws or regulations in the social and economic areas. 419-1

Business Continuity & Risk

Demonstrating resilience, excelling from ideas to execution



An IPG driver signals "all systems go" at our Regional Distribution Center in Danville, Virginia. IPG's dedicated fleet was essential to support our supply chain during the global pandemic.

OUR PEOPLE

IPG exists to delight our customers with market-leading packaging and protective solutions. When we do this well, we benefit our customers, suppliers, employees, the communities where we work, and our shareholders. 103-1

Since first incorporating in Montreal in 1981, IPG has grown from a purveyor of tapes to a global packaging and protective solutions leader through strategic acquisitions and building facilities, especially in the last five years. We formed our Business Transformation Office (BTO) to integrate acquisitions, plan for global expansion and facilitate long-term growth.

Having developed systems, training, and a playbook to guide how IPG executes integrations, BTO focuses on executing growth strategies and building operational excellence, digital transformation, and innovation capabilities. Overseen by the Senior Vice-President, Operations, the Vice-President, Business Transformation directs the group to consider opportunities and risks inherent in the business landscape and lead complex strategic initiatives and cross-functional teams to achieve lasting business outcomes. 103-2

BTO played a large role when IPG was designated an essential business amidst the global pandemic. Leveraging systems and processes already in place and creating a framework for new processes to address COVID-19, BTO worked with Legal and HR to translate ideas and policies into action. (See the Worker Safety section on page 22). The BTO group also leveraged its digital transformation framework to place digital tools and technologies related to cleaning and sanitizing, social distancing, and scheduling. Each location had 50-75 new process

OUR PLANET

OUR PERFORMANCE

changes, multiplied by 28 facilities, presenting a complex and significant undertaking to protect employees, protect our assets and protect and serve our customers.

IPG grew despite the pandemic; 2020 demonstrated our ability to weather the storm. We've shown resilience, built as part of the BTO systems and structures. We've shown how disciplined execution and relentless focus on process and improvement can help us navigate short-term challenges for long-term business performance. We provide detailed information about Strategic and Operational Risks in our 20-F.

Data Security

Securing remote workers and Scaling up e-commerce

Email Security

In 2020, IPG's secure email gateway screened and processed 7.7 million inbound email messages.

5.1 million (65%) were accepted and sent on to the intended email recipient's mailbox.

2.2 million (29%) were rejected for content consistent with malware, information with malicious intent, or content against company policy.

Overall. 35% of all inbound IPG email is rejected for various reasons-83% of which was rejected for security reasons.



In our fast-evolving technology-driven world, data protection and privacy are everyone's concern. By protecting employees' rights, customers and vendors, we build trust, enhance our relationships, and do the right thing. Data security is a significant focus area in our disaster recovery plans should there be a hurricane, fire, or another calamitous event that impacts company-wide systems. 103-1

For years, IPG has followed a defense-in-depth strategy and implemented technical and nontechnical security controls to maintain a strong data security posture. That secure base served us well in 2020 as the number of remote employees increased significantly and the demand on our e-commerce platform skyrocketed.

All employees and senior managers complete yearly security awareness training.* We are committed to zero-tolerance to ensure that 100 percent of IPG employees with access to company data complete the training and pass remedial training in the event of phishing failures. As more employees worked remotely, IT made available specialized training and provided communication on remote work and privacy concerns.

* Excludes Fibope.

OUR PLANET

OUR PERFORMANCE

In response to a dramatic increase in e-commerce, IPG has invested in supporting increased capacity. We maintain control of our customer information and do not share or sell it. In early 2020, IPG enacted our updated *Privacy Policy* and *Cookie Policy* in compliance with both the European General Data Protection Regulation and California Consumer Privacy Act. IPG's Chief Information Officer is responsible for IPG's data security and IT. IPG uses a managed

security service provider for security operations center functions and internal resources to monitor the environment. IPG also uses a third-party service to screen the security posture of our vendors. To date, IPG has had no complaints concerning breaches of customer privacy or losses of customer data. 418-1, 103-2

About this Report

The data contained in this report was vetted through internal audit and included reviews by internal subject matter experts and IPG's Leadership Team. We believe this information accurately represents our environmental, social, and economic impacts in 2020.

Reporting Cycle

This is IPG's third annual sustainability report and contains data that pertains to our 2020 calendar year performance. We published our most recent previous report in July 2020. 102-50, 102-51, 102-52

Scope and Boundary

We have prepared this report in accordance with the GRI Standards: Core option. 102-54 Since our previous report, IPG completed a formal materiality assessment, resulting in a revised list of topics covered in this report. 102-49

Data included in this report is inclusive of all IPG manufacturing sites unless otherwise noted. Visit our website for a complete list of our locations worldwide. We also include information sought by the SASB Index, providing disclosures against relevant SASB Standards.



Restatement of Information

Various reasons can lead to an update of previously reported data (e.g. new acquisitions or divestitures, data errors, or methodology improvements). These updates had minimal effect to this report. In prior years, data that were not disclosed are noted as "--" in relevant tables throughout the Report. 102-48

Contact

For questions about this report, please contact the Sustainability Communications Committee at sustainability@itape.com. 102-53

Awards

f

2020 Awards Presented to IPG

- → 2020 Bron Supplier of the Year
- → 2020 ENERGY STAR Partner of the Year–Sustained Excellence Award
- → 2020 Danville, VA Energy Star Certified Building
- → 2020 IPG India Platinum Certificate in Operations for their shared best practices in operational excellence

2020 Awards Presented to IPG Individuals from Customers


→ 2020 Bron Manufacturer Rep. of the Year (Christopher Ruhl)

2020 Achievement Certifications Presented to IPG

- → 2020 Cradle to Cradle Bronze Certification–Water Activated Tape
- → 2020 Cradle to Cradle Silver Certification–Shrink Film
- → 2020 Cradle to Cradle Bronze Certification–Structure Membrane Products
- → 2020 Cradle to Cradle Silver Certification–Stretch Film

2020 Social/Philanthropic Certificates of Appreciation

- \rightarrow All Faiths Food Bank
- → Canadian Red Cross
- → American Cancer Society
- → Canadian Cancer Society
- → Movember Foundation
- \rightarrow Boys & Girls Club
- → Manatee Youth Livestock Show
- → Danville Food Pantry
- → Danville God's Pit Crew
- → American Heart Association
- → St. Clair County, MI Child Abuse and Neglect Council



OUR PERFORMANCE

i

SUSTAINABILITY REPORT 2020 51

f	OUR PROFILE	OUR PRODUCTS	OUR PEOPLE	OUR PLANET
---	-------------	--------------	------------	------------

Data Summary

INDICATOR	METRIC
OUR PROF	ILE
102-3, 102-4,	REVENUE (OOO'S), BY COUNTRY
102-5, 102-7	CANADA
	GERMANY
	USA
	OTHER
102-7	TOTAL NUMBER OF FACILITIES
OUR PROD	UCTS
	PERCENT OF REVENUE FROM C2C CERTIFIED PRODUCTS
	SALES FROM C2C CERTIFIED PRODUCTS (IN MILLIONS)
RT-CP-410A.2	REVENUE FROM PRODUCTS THAT ARE REUSABLE
RT-CP-410A.2	REVENUE FROM PRODUCTS THAT ARE RECYCLABLE (IN MILLIONS)
RT-CP-410A.2	REVENUE FROM PRODUCTS THAT ARE COMPOSTABLE
RT-CP-410A.2	PERCENT OF REVENUE FROM PRODUCTS THAT ARE RECYCLABLE, REUSABLE OR COMPOSTABLE
RT-CP-410A.2	PERCENT OF PACKAGING PRODUCTS SALES THAT ARE RECYCLABLE, REUSABLE OR COMPOSTABLE
301-1	RAW MATERIALS PURCHASED (METRIC TONS)
	MATERIALS USED BY WEIGHT OR VOLUME - RENEWABLE
	% RENEWABLE
	MATERIALS USED BY WEIGHT OR VOLUME - NON RENEWABLE
	% NON RENEWABLE
RT-CP-410A.1	PERCENT OF RAW MATERIALS FROM
	% FROM RECYCLED CONTENT
	% FROM RENEWABLE CONTENT
	% FROM RECYCLED AND RENEWABLE CONTENT
301-2	RECYCLED INPUT MATERIALS USED, IN METRIC TONS
	PERCENTAGE OF RECYCLED INPUT MATERIALS USED TO MANUFACTURE THE ORGANIZATION'S PRIMARY PRODUCTS AND SERVICES.

OUR PERFORMANCE

2020	2019	2018
\$1,213,000	\$1,159,000	\$1,053,000
\$119,000	\$105,000	\$97,000
\$25,000	\$26,000	\$24,000
\$967,000	\$923,000	\$835,000
\$102,000	\$105,000	\$97,000
28	27	25
21%		
\$251		
\$0		
\$334		
\$0		
28%		
47%		
260	186	191
60,493		
23%		
199,567		
77%		
0.01%		
23%		
23.01%		
38		
0.01%		

OUR PROFILE	OUR PRODUCTS	OUR PEOPLE	OUR PLANET
-------------	--------------	------------	------------

INDICATOR	METRIC
OUR PEOPLE	
102-8; RT-CP-000.C	EMPLOYEES BY EMPLOYMENT TYPE AND GENDER
	TOTAL
	# FULL TIME
	# PART TIME
	#, % MALE
	#, % FEMALE
	EMPLOYEES BY EMPLOYMENT CONTRACT, BY GENDER
	# MALE, PERMANENT
	# MALE, TEMPORARY
	# FEMALE, PERMANENT
	# FEMALE, TEMPORARY
	EMPLOYEES BY EMPLOYMENT CONTRACT, BY REGION
	# NORTH AMERICA, TOTAL
	# PERMANENT; # TEMPORARY
	# EUROPE, TOTAL
	# PERMANENT; # TEMPORARY
	# INDIA, TOTAL
	# PERMANENT; # TEMPORARY
	EMPLOYEES BY EMPLOYMENT TYPE, BY GENDER
	# MALE, FULL-TIME
	# MALE, PART-TIME
	# FEMALE, FULL-TIME
	# FEMALE, PART-TIME
	EMPLOYEES BY AGE
	#; % UNDER 30
	#; % BETWEEN 30-50
	#; % OVER 50

2020	2019	2018
3,599	3,603	
3,590	3,586	
9	17	
2,820; 78%	2,816; 78%	
779; 22%	787; 22%	
2,820		
499		
779		
0		
3,021	2,893	
3,021; 0		
131	131	
131; 0		
946	579	
447; 499		
2,816		
4		
774		
5		
625; 17%	694; 19%	
1,712; 48%	1,655; 46%	
1,262; 35%	1,254; 35%	

	OUR PROFILE	OUR PRODUCTS	OUR PEOPLE	OUR PLANET
--	-------------	--------------	------------	------------

INDICATOR	METRIC	2020
403-9	SAFETY PERFORMANCE	
	TCIR (TOTAL CASE INCIDENT RATE) EMPLOYEES	1.9
	TOTAL NUMBER OF INCIDENTS (EMPLOYEES)	78
	LWCIR (LOST WORKDAY CASE INCIDENT RATE) EMPLOYEES	0.6
	EMPLOYEE FATALITIES (NUMBER)	0
	EMPLOYEE FATALITIES (RATE)	0
	NUMBER OF HIGH-CONSEQUENCE EMPLOYEE WORK-RELATED INJURIES	2
	RATE OF HIGH-CONSEQUENCE EMPLOYEE WORK-RELATED INJURIES	0.05
	NUMBER OF EMPLOYEE HOURS WORKED (MILLIONS) (INCIDENT RATE BASIS)	8.2
401-1	NUMBER AND RATE OF NEW EMPLOYEE HIRES	741
	#; RATE UNDER 30 YEARS OLD	309; 42%
	#; RATE 30-50 YEARS OLD	345; 47%
	#; RATE OVER 50 YEARS OLD	87; 12%
	#; RATE MALE	604; 82%
	#; RATE FEMALE	137; 18%
	#; RATE US	516; 70%
	#; RATE CANADA	79; 11%
	#; RATE EUROPE	27; 4%
	#; RATE INDIA	119; 16%
404-1	NUMBER AND RATE OF EMPLOYEE TURNOVER	852
	#; RATE OF WOMEN LEAVING	175; 5%
	#; RATE OF MEN LEAVING	677; 19%
	#; RATE OF PEOPLE LEAVING UNDER AGE 30	326; 9%
	#; RATE OF PEOPLE LEAVING AGE 30-50	342; 9%
	#; RATE OF PEOPLE LEAVING 51 AND OLDER	184; 5%
	#; RATE OF PEOPLE LEAVING US	461; 13%
	#; RATE OF PEOPLE LEAVING CANADA	130; 4%
	#; RATE OF PEOPLE LEAVING EU	25; 1%
	#; RATE OF PEOPLE LEAVING INDIA	236; 7%

2019	2018
2.6	2.6
107	
0.9	1.1
0	0
0	0
5	
0.12	
8.2	

	OUR PROFILE	OUR PRODUCTS	OUR PEOPLE	OUR PLANET
--	-------------	--------------	------------	------------

INDICATOR	METRIC	2020
404-3	TOTAL PERCENTAGE OF PERFORMANCE REVIEWS CONDUCTED	55%
	TOTAL WORLDWIDE	1972
	#; % MALE	1,588; 81%
	#; % FEMALE	384; 19%
	TOTAL HOURLY	903
	#; % MALE	817; 41%
	#; % FEMALE	86; 4%
	TOTAL SALARIED	1,069
	#; % MALE	771; 39%
	#; % FEMALE	298; 15%
401-3	PARENTAL LEAVE TAKEN BY COUNTRY	
	ELIGIBLE MALES	
	UNITED STATES	1,822
	INDIA	438
	CANADA	442
	EUROPE	112
	ELIGIBLE FEMALES	
	UNITED STATES	523
	INDIA	9
	CANADA	222
	EUROPE	19
	MALES TAKING LEAVE	
	UNITED STATES	16
	INDIA	0
	CANADA	6
	EUROPE	5
	FEMALES TAKING LEAVE	
	UNITED STATES	5
	INDIA	0

i

2019	2018
50%	
474	
105	
13	
242	
15	
2	
4	

SUSTAINABILITY REPORT 2020

55

	OUR PROFILE	OUR PRODUCTS		OUR PEOPLE		OUR PLANET
--	-------------	--------------	--	------------	--	------------

INDICATOR	METRIC	2020
	CANADA	4
	EUROPE	0
	MALES RETURNING TO WORK AFTER LEAVE	
	UNITED STATES	15
	INDIA	0
	CANADA	4
	EUROPE	5
	FEMALES RETURNING TO WORK AFTER LEAVE	
	UNITED STATES	5
	INDIA	0
	CANADA	0
	PORTUGAL	0
102-24	DIVERSITY OF GOVERNANCE BODIES	
	TOTAL	11
	MALE	8
	FEMALE	3
	UNDER 30	0
	30-50	1
	OVER 50	10
412-1	TOTAL NUMBER OF OPERATIONS THAT HAVE BEEN SUBJECT TO HUMAN RIGHTS REVIEWS OR HUMAN RIGHTS IMPACT ASSESSMENTS, BY COUNTRY.	5
	USA	5
	CANADA	0
	EU/PORTUGAL	0
	INDIA	0
	TOTAL % OF OPERATIONS THAT HAVE BEEN SUBJECT TO HUMAN RIGHTS REVIEWS OR HUMAN RIGHTS IMPACT ASSESSMENTS, BY COUNTRY.	18%
	TOTAL # SITES IN US	19
	% SITES ASSESSED IN US	26%
	% SITES ASSESSED IN CANADA	0%
	% SITES ASSESSED IN EU	0%
	% SITES ASSESSED IN INDIA	0%

INTERTAPE POLYMER GROUP INC.

f

2019	2018
8	
1	
1	
4	
4	
1	

OUR PROFILE OUR PRODUCTS OUR PEO	PLE OUR PLANET
----------------------------------	----------------

INDICATOR	METRIC	2020	2019	2018
102-41	% OF OPERATIONS WITH COLLECTIVE BARGAINING			
	IN US	23%	24%	
	OUS	12%	11%	
406-1	TOTAL NUMBER OF INCIDENTS OF DISCRIMINATION	CONFIDENTIAL		
204-1	PERCENTAGE OF THE PROCUREMENT BUDGET USED FOR SIGNIFICANT LOCATIONS OF OPERATION THAT IS SPENT ON SUPPLIERS LOCAL TO THAT OPERATION			
	(SUCH AS PERCENTAGE OF PRODUCTS AND SERVICES PURCHASED LOCALLY).			
	ASIA	9%		
	EUROPEAN UNION	2%		
02-9	NORTH AMERICA	89%		
	ANNUAL PROCUREMENT SPEND (IN MILLIONS)	\$465		
OUR PLANE	ET			
	NUMBER OF IPS FACILITIES	15		
	NUMBER OF ISO 50001 CERTIFIED FACILITIES	2		
	NUMBER OF ISO 14001 CERTIFIED FACILITIES	3		
307-1	COMPLIANCE			
	NON COMPLIANCE VIOLATIONS /	3	3	3
	FINES (IN THOUSANDS)	\$43	\$0	\$0
	SIGINIFICANT SPILLS	0	0	0
805-3	TRANSPORTATION (SMARTWAY), IN CO2 METRIC TONS	49,061	28,492	24,143
	UPS CARBON NEUTRAL PROGRAMS OFFSETS, IN CO2 METRIC TONS	930	467	
	ENERGY USE (IN TERAJOULES)			
02-1	DIRECT ENERGY USE	739	794	719
	% DECREASE IN SCOPE 1 ENERGY (2019-2020)	7.03%		
	AMOUNT FROM RENEWABLE SOURCES	6	4	1
	AMOUNT FROM NON RENEWABLE SOURCES	733	790	718
02-2	INDIRECT ENERGY USE	874	892	742
	% DECREASE IN SCOPE 2 ENERGY USE (2019-2020)	1.95%		
302-3	ENERGY INTENSITY RATIO (IN GIGAJOULE/METRIC TON)	5.30	5.71	
	REDUCTION IN ENERGY INTENSITY FOR GOAL (2019-2020)	7.16%		
RT-CP-130A.1	ENERGY USE, IN TERAJOULES	1,613	1686	1461

INTERTAPE POLYMER GROUP INC.

f

i

SUSTAINABILITY REPORT 2020

57

	OUR PROFILE	OUR PRODUCTS	OUR PEOPLE	OUR PLANET
--	-------------	--------------	------------	------------

INDICATOR	METRIC	2020
	PERCENTAGE FROM THE ELECTRIC GRID	100%
	PERCENTAGE RENEWABLE	<1%
	SELF GENERATED ENERGY, IN TERAJOULES	6
305-1; RT-CP-110A.1	DIRECT (SCOPE 1) GHG EMISSIONS (SCOPE 1), IN CO2 METRIC TONS	37,474
	% REDUCTION IN DIRECT EMISSIONS (2019-2020)	5.86%
305-2	INDIRECT (SCOPE 2) GHG EMISSIONS, IN CO2 METRIC TONS	120,772
	% INCREASE IN SCOPE 2 EMISSIONS	2.19%
305-4	CARBON INTENSITY (IN METRIC TONS CO2 / METRIC TONS PRODUCTION)	0.52
	REDUCTION IN CARBON INTENSITY FOR GOAL (2019-2020)	2.79%
	TOTAL CARBON EMISSIONS, IN METRIC TONS	158,246
	PERCENT INCREASE IN CARBON EMISSIONS	0.17%
306-3	WASTE, IN METRIC TONS	29,147
306-3	HAZARDOUS WASTE, IN METRIC TONS	708
306-3	NON HAZARDOUS WASTE, IN METRIC TONS	28,439
306-4	HAZARDOUS WASTE DIVERTED FROM DISPOSAL, IN METRIC TONS	2
	AMOUNT PREPARED FOR REUSE	0
	AMOUNT RECYCLED	2
	AMOUNT OTHER RECOVERY OPERATIONS	0
306-4	NON HAZARDOUS WASTE DIVERTED FROM DISPOSAL, IN METRIC TONS	11,453
	AMOUNT PREPARATION FOR REUSE	30
	AMOUNT RECYCLING	11,423
	AMOUNT RECOVERY OPERATIONS	0
306-5	HAZARDOUS WASTE DIRECTED TO DISPOSAL, IN METRIC TONS	706
	INCINERATION	147
	WASTE TO ENERGY	558
	LANDFILL	1
	OTHER	0
306-5	NON HAZARDOUS WASTE DIRECTED TO DISPOSAL, IN METRIC TONS	16,986
	INCINERATION	48
	WASTE TO ENERGY	140

2019	2018
100%	100%
<1%	<1%
4	1
39,807	36,173
118,179	100,796
0.54	
157,986	136,969
8828	8607
1448	1382
7380	7225

	OUR PROFILE	OUR PRODUCTS	OUR PEOPLE	OUR PLANET
--	-------------	--------------	------------	------------

INDICATOR	METRIC	2020
	LANDFILL	16,794
	OTHER	4
303-3; RT-CP-140A.1	WATER USAGE, IN MEGALITERS	533
	REDUCTION IN WATER USE 2019-2020, IN MEGALITERS	36
	% REDUCTION IN WATER USE 2019-2020, IN MEGALITERS	6.37%
	FROM SURFACE WATER	NA
	FROM GROUNDWATER	52
	FROM SEAWATER	NA
	FROM PRODUCED WATER	NA
	FROM THIRD-PARTY WATER, IN MEGALITERS	481
303-3; RT-CP-140A.1	WATER USAGE IN WATER STRESSED REGIONS, IN MEGALITERS	116
	REDUCTION WATER USE - WATER STRESSED REGIONS 2019-2020, IN MEGALITERS	7
	% REDUCTION IN WATER USE WATER STRESSED REGIONS 2019-2020 IN MEGALITERS	5.53%
	FROM SURFACE WATER	NA
	FROM GROUNDWATER	43
	FROM SEAWATER	NA
	FROM PRODUCED WATER	NA
	FROM THIRD-PARTY WATER	73
RT-CP-140A.3	NUMBER OF INCIDENTS OF NON-COMPLIANCE ASSOCIATED WITH WATER QUALITY PERMITS, STANDARDS, AND REGULATIONS	2
305-7; RT-CP-120A.1	VOC EMISSIONS (IN METRIC TONS)	908
OUR PERFORMA	NCE	
201-1	DIRECT ECONOMIC VALUE GENERATED AND DISTRIBUTED (IN US DOLLARS)	
	I DIRECT ECONOMIC VALUE GENERATED: REVENUES;	\$1,213,000
	II ECONOMIC VALUE DISTRIBUTED: OPERATING COSTS, EMPLOYEE WAGES AND BENEFITS, PAYMENTS TO PROVIDERS OF CAPITAL,	\$1,186,000
	PAYMENTS TO GOVERNMENT BY COUNTRY, AND COMMUNITY INVESTMENTS;	
	III ECONOMIC VALUE RETAINED: 'DIRECT ECONOMIC VALUE GENERATED' LESS 'ECONOMIC VALUE DISTRIBUTED'.	\$27,000
201-4	FINANCIAL ASSISTANCE RECEIVED FROM GOVERNMENT, IN TAX CREDITS AND OTHER INCENTIVES, IN US DOLLARS (MILLIONS)	\$3.7
308-1	A PERCENTAGE OF NEW SUPPLIERS THAT WERE SCREENED USING ENVIRONMENTAL CRITERIA.	0
414-1	A PERCENTAGE OF NEW SUPPLIERS THAT WERE SCREENED USING SOCIAL CRITERIA.	0

i

2019	2018
569	452
NA	NA
46	5
NA	NA
NA	NA
523	447
123	
NA	NA
40	
NA	NA
NA	NA
83	
1019	1425

SUSTAINABILITY REPORT 2020

59

UNGC Index

UNGC PRINCIPLES		APPROACH	LOCATION IN Report	CROSS REFERENCE To gri indicators				
HUMAN RIGHTS								
1.	Businesses should support and respect the protection of internationally proclaimed human rights.	At the heart of our corporate values is our commitment to people. Our values of Passion, Integrity, Performance, and Teamwork are built on a foundation of individuals who are the embodiment of our Company's culture. These values commit us to support and nurture our employees and the communities in which we work.	Human Rights & Labor Standards Supply Chain Management Inclusion & Diversity Employee	Human Rights & Labor Standards: GRI 102-41; GRI 406-1; GRI 407-1; GRI 408-1; GRI 409-1; GRI 412-1; GRI 412-2; GRI 412-3 - Supply Chain Management: GRI 102-9; GRI 204-1; GRI 414-1;				
2. L	Businesses should make sure that they are not complicit in human rights abuses.	The IPG <i>Code of Conduct</i> provides an overview of IPG's commitment to doing business the right way and sets out basic guiding principles that apply to all directors, management personnel, employees, business partners and other stakeholders, regardless of location. The code requires compliance with laws, regulations, and IPG's policies and procedures, including our <i>Human Rights Policy Statement</i> .	Employee Experience Code of Conduct	- Inclusion & Diversity: GRI 405-1; - Employee Experience: GRI 401-1; GRI 401-2; GRI 401-3 - Code of Conduct: GRI 102-16; GRI 102-17; GRI 205-1; GRI 205-2; GRI 205-3; GRI 419-1				
	Businesses should uphold	The Code of Conduct provides an overview of	Human Rights	Human Rights & Labor				
3.	the freedom of association and the effective recognition of the right to collective bargaining.	IPG's commitment to doing business the right way and sets out basic guiding principles that apply to all directors, management personnel, employees, business partners and other stakeholders, regardless of location. The code	& Labor Standards Code of Conduct	Standards: GRI 102-41; GRI 406-1; GRI 407-1; GRI 408-1; GRI 409-1; GRI 412-1; GRI 412-2; GRI 412-3				
4.	Businesses should uphold the elimination of all forms of forced and compulsory labor.	requires compliance with laws, regulations, and IPG's policies and procedures.	Supply Chain Management	- Code of Conduct: GRI 102-16; GRI 102-17; 419-1 - Supply Chain Management: GRI 102-9; GRI 414-1				

UNGC PRINCIPLES

- 5. Businesses should uphold the effective abolition of child labor.
- 6. Businesses should uphold the elimination of discrimination in respect of employment and occupation.

APPROACH

These policies and procedures incl Rights Policy Statement; Whistlebl Commitment to I&D, and Discrimin Harassment and Retaliation Prever

ENVIRONMENT

- 7. Businesses should support a precautionary approach to environmental challenges.
- 8. Businesses should undertake initiatives to promote greater environmental responsibility.
- 9. Businesses should encourage the development and diffusion of environmentally friendly technologies.

IPG is a packaging and protective solutions company, and we make many of our products from plastic or paper. Concern about plastic use, and its presence in the environment, has been growing steadily. We acknowledge this reality and take steps to drive changes, both within our walls and in the industry, to realize more sustainable solutions. IPG has adopted a Sustainable Product Design and Development *Vision Statement*, which places the precautionary principle as outlined in the Compact and the C2C principles as central pillars to guide our aspirational sustainable product lifecycle goals. Our vision commits us to eliminate the use of toxic substances from new and existing products and our manufacturing processes and incorporate recycled and renewable materials in product design and purchasing while maintaining product performance. At its core, our vision will allow us to apply "Safe and Circular" concepts to our design and development of our products.

	LOCATION IN Report	CROSS REFERENCE To gri indicators
clude: Human lower Policy, nation ntion Policy.		

Circular Economy

Waste

Energy & Climate

Water

Data Summary

Supply Chain Management Circular Economy: GRI 301-1; GRI 301-2 -

Waste: GRI 306-1 through 306-5;

-

_

_

Energy & Climate: GRI 302-1 through 302-3; GRI 305-1 through 305-4;

Water: GRI 303-1 through 303-4;

Data Summary: GRI 305-7

Supply Chain Management: GRI 308-1

OUR PLANET

COMMUNICATION ON PROGRESS



We welcome feedback on its contents.

i

This is our **Communication on Progress**

in implementing the Ten Principles of the United Nations Global Compact and supporting broader UN goals.

0		R	D	R	Ω	E	Т	F	
· · · ·	•				•		÷.	_	

OUR PRODUCTS

OUR PLANET

GRI Index 102-55

f

GRI Standard	GRI STANDARD TITLE	DISCLOSURE NO.	DISCLOSURE TITLE	LOCATION IN I
GRI 102	GENERAL DISCLOSURES 2016	102-1	NAME OF THE ORGANIZATION	ORGANIZATIONAL
GRI 102	GENERAL DISCLOSURES 2016	102-2	ACTIVITIES, BRANDS, PRODUCTS, AND SERVICES	ORGANIZATIONAL
GRI 102	GENERAL DISCLOSURES 2016	102-3	LOCATION OF HEADQUARTERS	ORGANIZATIONAL
GRI 102	GENERAL DISCLOSURES 2016	102-4	LOCATION OF OPERATIONS	ORGANIZATIONAL
GRI 102	GENERAL DISCLOSURES 2016	102-5	OWNERSHIP AND LEGAL FORM	ORGANIZATIONAL
GRI 102	GENERAL DISCLOSURES 2016	102-6	MARKETS SERVED	ORGANIZATIONAL
GRI 102	GENERAL DISCLOSURES 2016	102-7	SCALE OF THE ORGANIZATION	ORGANIZATIONAL
GRI 102	GENERAL DISCLOSURES 2016	102-8	INFORMATION ON EMPLOYEES AND OTHER WORKERS	ORGANIZATIONAL
GRI 102	GENERAL DISCLOSURES 2016	102-9	SUPPLY CHAIN	SUPPLY CHAIN M
GRI 102	GENERAL DISCLOSURES 2016	102-10	SIGNIFICANT CHANGES TO THE ORGANIZATION AND ITS SUPPLY CHAIN	ORGANIZATIONAL
GRI 102	GENERAL DISCLOSURES 2016	102-11	PRECAUTIONARY PRINCIPLE OR APPROACH	OUR APPROACH T
GRI 102	GENERAL DISCLOSURES 2016	102-12	EXTERNAL INITIATIVES	PARTNERSHIPS A
GRI 102	GENERAL DISCLOSURES 2016	102-13	MEMBERSHIP OF ASSOCIATIONS	PARTNERSHIPS A
GRI 102	GENERAL DISCLOSURES 2016	102-14	STATEMENT FROM SENIOR DECISION-MAKER	A MESSAGE FROM
GRI 102	GENERAL DISCLOSURES 2016	102-15	KEY IMPACTS, RISKS, AND OPPORTUNITIES	A MESSAGE FROM
GRI 102	GENERAL DISCLOSURES 2016	102-16	VALUES, PRINCIPLES, STANDARDS, AND NORMS OF BEHAVIOR	CODE OF CONDUC
GRI 102	GENERAL DISCLOSURES 2016	102-17	MECHANISMS FOR ADVICE AND CONCERNS ABOUT ETHICS	CODE OF CONDUC
GRI 102	GENERAL DISCLOSURES 2016	102-18	GOVERNANCE STRUCTURE	GOVERNANCE
GRI 102	GENERAL DISCLOSURES 2016	102-22	COMPOSITION OF THE HIGHEST GOVERNANCE BODY AND ITS COMMITTEES	GOVERNANCE
GRI 102	GENERAL DISCLOSURES 2016	102-23	CHAIR OF THE HIGHEST GOVERNANCE BODY	GOVERNANCE
GRI 102	GENERAL DISCLOSURES 2016	102-24	NOMINATING AND SELECTING THE HIGHEST GOVERNANCE BODY	GOVERNANCE
GRI 102	GENERAL DISCLOSURES 2016	102-25	CONFLICTS OF INTEREST	CODE OF CONDUC
GRI 102	GENERAL DISCLOSURES 2016	102-26	ROLE OF HIGHEST GOVERNANCE BODY IN SETTING PURPOSE, VALUES, AND STRATEGY	GOVERNANCE
GRI 102	GENERAL DISCLOSURES 2016	102-27	COLLECTIVE KNOWLEDGE OF HIGHEST GOVERNANCE BODY	GOVERNANCE
GRI 102	GENERAL DISCLOSURES 2016	102-31	REVIEW OF ECONOMIC, ENVIRONMENTAL, AND SOCIAL TOPICS	GOVERNANCE
GRI 102	GENERAL DISCLOSURES 2016	102-32	HIGHEST GOVERNANCE BODY'S ROLE IN SUSTAINABILITY REPORTING	GOVERNANCE
GRI 102	GENERAL DISCLOSURES 2016	102-40	LIST OF STAKEHOLDER GROUPS	OUR APPROACH T
GRI 102	GENERAL DISCLOSURES 2016	102-41	COLLECTIVE BARGAINING AGREEMENTS	HUMAN RIGHTS A

OUR PERFORMANCE

REPORT NAL OVERVIEW MANAGEMENT NAL OVERVIEW H TO SUSTAINABILITY; PRODUCT DESIGN AND INNOVATION S AND COLLABORATIONS S AND COLLABORATIONS OM OUR CEO AND PRESIDENT OM OUR CEO AND PRESIDENT/SUCCESSES & OPPORTUNITIES UCT UCT UCT H TO SUSTAINABILITY; STAKEHOLDER ENGAGEMENT S AND LABOR STANDARDS

f	OUR PROFILE	OUR PRODUCTS	OUR PEOPLE	OUR PLANET
---	-------------	--------------	------------	------------

GRI Standard	GRI STANDARD TITLE	DISCLOSURE No.	DISCLOSURE TITLE	LOCATION IN REPORT	
GRI 102	GENERAL DISCLOSURES 2016	102-42	IDENTIFYING AND SELECTING STAKEHOLDERS	STAKEHOLDER ENGAGEMENT	
GRI 102	GENERAL DISCLOSURES 2016	102-43	APPROACH TO STAKEHOLDER ENGAGEMENT	STAKEHOLDER ENGAGEMENT	
GRI 102	GENERAL DISCLOSURES 2016	102-44	KEY TOPICS AND CONCERNS RAISED	STAKEHOLDER ENGAGEMENT	
GRI 102	GENERAL DISCLOSURES 2016	102-45	ENTITIES INCLUDED IN THE CONSOLIDATED FINANCIAL STATEMENTS	20-F SECTION ORGANIZATIONAL STRUCTURE AND PROPERTY, PLANTS AND EQUIPMENT	
GRI 102	GENERAL DISCLOSURES 2016	102-46	DEFINING REPORT CONTENT AND TOPIC BOUNDARIES	OUR APPROACH TO SUSTAINABILITY	
GRI 102	GENERAL DISCLOSURES 2016	102-47	LIST OF MATERIAL TOPICS	OUR APPROACH TO SUSTAINABILITY	
GRI 102	GENERAL DISCLOSURES 2016	102-48	RESTATEMENTS OF INFORMATION	ABOUT THIS REPORT	
GRI 102	GENERAL DISCLOSURES 2016	102-49	CHANGES IN REPORTING	ABOUT THIS REPORT	
GRI 102	GENERAL DISCLOSURES 2016	102-50	REPORTING PERIOD	ABOUT THIS REPORT	
GRI 102	GENERAL DISCLOSURES 2016	102-51	DATE OF MOST RECENT REPORT	ABOUT THIS REPORT	
GRI 102	GENERAL DISCLOSURES 2016	102-52	REPORTING CYCLE	ABOUT THIS REPORT	
GRI 102	GENERAL DISCLOSURES 2016	102-53	CONTACT POINT FOR QUESTIONS REGARDING THE REPORT	ABOUT THIS REPORT	
GRI 102	GENERAL DISCLOSURES 2016	102-54	CLAIMS OF REPORTING IN ACCORDANCE WITH THE GRI STANDARDS	ABOUT THIS REPORT	
GRI 102	GENERAL DISCLOSURES 2016	102-55	GRI CONTENT INDEX	GRI INDEX	
GRI 103	MANAGEMENT APPROACH 2016	103-1	EXPLANATION OF THE MATERIAL TOPIC AND ITS BOUNDARY	RELEVANT SECTIONS, AS APPROPRIATE	
GRI 103	MANAGEMENT APPROACH 2016	103-2	THE MANAGEMENT APPROACH AND ITS COMPONENTS	RELEVANT SECTIONS, AS APPROPRIATE	
GRI 103	MANAGEMENT APPROACH 2016	103-3	EVALUATION OF THE MANAGEMENT APPROACH	ECONOMIC PERFORMANCE	
GRI 201	ECONOMIC PERFORMANCE 2016	201-1	DIRECT ECONOMIC VALUE GENERATED AND DISTRIBUTED	ECONOMIC PERFORMANCE	
GRI 201	ECONOMIC PERFORMANCE 2016	201-2	FINANCIAL IMPLICATIONS AND OTHER RISKS AND OPPORTUNITIES DUE TO CLIMATE CHANGE	ECONOMIC PERFORMANCE	
GRI 201	ECONOMIC PERFORMANCE 2016	201-3	DEFINED BENEFIT PLAN OBLIGATIONS AND OTHER RETIREMENT PLANS	ECONOMIC PERFORMANCE	
GRI 201	ECONOMIC PERFORMANCE 2016	201-4	FINANCIAL ASSISTANCE RECEIVED FROM GOVERNMENT	DATA SUMMARY	
GRI 202	MARKET PRESENCE 2016	202-2	PROPORTION OF SENIOR MANAGEMENT HIRED FROM THE LOCAL COMMUNITY This information is currently unavailable. IPG is currently working to understand if the employee population reflects the communities where we operate, and this information will be used to inform goals and timelines for meeting them.		
GRI 204	PROCUREMENT PRACTICES 2016	204-1	PROPORTION OF SPENDING ON LOCAL SUPPLIERS	SUPPLY CHAIN MANAGEMENT	
GRI 205	ANTI-CORRUPTION 2016	205-1	OPERATIONS ASSESSED FOR RISKS RELATED TO CORRUPTION	CODE OF CONDUCT	
GRI 205	ANTI-CORRUPTION 2016	205-2	COMMUNICATION AND TRAINING ABOUT ANTI-CORRUPTION POLICIES AND PROCEDURES	CODE OF CONDUCT	
GRI 205	ANTI-CORRUPTION 2016	205-3	CONFIRMED INCIDENTS OF CORRUPTION AND ACTIONS TAKEN CODE OF CONDUCT		

OUR PERFORMANCE

OUR PROFILE OUR PRODUCTS OUR PEOPLE OUR PLANET	OUR PROFILE
--	-------------

ATACABANTILEPA.TILEORI 208ATT-CONSTITUTY ELEVATOR 2015200-1LEGAL ACTIONS FOR ACTIONS CANTERINS CANTERNATIONS ANTE-TAST, AND MINOPOLY PRACTICSSDDD of CONSTIT071207TAX 2019207-1APPROACH TO TAX207-4CONSTITUTY ELEVATORECENSION CONSTITUTY071207TAX 2018207-4CONSTITUTY EDUATION CONSTITUTYECENSION CONSTITUTYECENSION CONSTITUTY071207TAX 2018207-4CONSTITUTY EDUATION CONSTITUTYECENSION CONSTITUTYECENSION CONSTITUTY071208MATELLAS 2018207-4CONSTITUTY EDUATION CONSTITUTYECENSION CONSTITUTY071209MATELLAS 2018207-4CONSTITUTY EDUATION CONSTITUTYECENSION CONSTITUTY071209MATELLAS 2018207-4INTEGRITUTY EDUATION CONSTITUTYECENSION CONSTITUTY071209MATELLAS 2018207-4INTEGRITUTY EDUALIS 2018ECENSION CONSTITUTY071209MATELLAS 2018202-4INTEGRITUTY EDUALIS 2018ECENSION CONSTITUTY071209MATELAS ECENSION202-4INTEGRITUTY EDUALIS 2018ECENSION CONSTITUTY071209MATELAS ECENSION202-4INTEGRITUTYELENSION CONSTITUTYENERGY 2018071209MATELAS ECENSION202-4INTEGRITUTYELENSION CONSTITUTYENERGY 2018071209MATELAS ECENSION202-4INTEGRITUTYENERGY 2018WATELAS ECENSION071209MATELAS ECENSION202-4INTEGRITUTYENERGY 2018WATELAS ECENSION071209MATELAS ECENSION202-4INTEGR	
NIL 2017TAX 2019207-1APPROACH TO TAXConstructionEconomic prepriorGR1 207TAX 2019207-2TAX DOVRANCE, CONTROL, AND RISK NANAGEMENTEconomic prepriorGR1 207TAX 2019207-4Country in to contra responsibleEconomic prepriorGR1 201TAX 2019207-4Country in to contra responsibleEconomic prepriorGR1 201TAX 2019207-4Country in to contra responsibleEconomic prepriorGR1 201TAX 2019201-4Alferial soloEconomic prepriorGR1 201Naterial solo301-2Recretee To conservationEconomic prepriorGR1 202Interial solo302-2Recretee To conservationEconomic prepriorGR1 202Interial solo302-2Execon prostention outsists of the conservationEconomic prepriorGR1 203Marke and Erfulutis 2018303-2Interest on SoloEconomic prepriorGR1 204Marke and Erfulutis 2018303-2Interest on SoloEconomic prepriorGR1 205Marke and Erfulutis 2018303-2Interest on SoloEconomic prepriorGR1 205Marke and Erfulutis 2018303-2Interest on SoloEconomic preprior	
NA 2019LAX 2019207-2TAX COVERNANCE, CONTINU, AND BISK MARAGEMENTECONOMIC PERFORMANCENA 2019KALSDA207-4COUNTY BY COUNTY REPORTINGCOUNTY BY COUNTY REPORTINGCOUNTY BY COUNTY REPORTINGNATERLA 2016S01-4MATERLAL USED BY WEGHT IG NGLUMECOUNTY BY COUNTY REPORTINGCOUNTY BY COUNTY REPORTINGNATERLA 2016S01-2MATERLAL USED BY WEGHT IG NGLUMECOUNTY BY COUNTY BY CO	
ER 267XX 2019207-4COUNTRY BY COUNTRY REPORTINGECHONIC PERFORMANCE681 301MATERIALS 2018301-1MATERIALS USED BY WEIGHT OR VOLUMEDISCULAR ECONOMY681 302MATERIALS 2016302-2RECOULD INPOT MATERIALS USEDDISCULAR ECONOMY681 302KHERP 2016302-2EXECTOR CONSTRUCTION TATIST THE ORGANIZATIONEXECTOR MONO681 302KHERP 2016302-2EXECTOR CONSTRUCTION OUTSIDE OF THE ORGANIZATIONEXECTOR MONO CLINATE681 302KHERP 2016302-2EXECTOR CONSTRUCTION OUTSIDE OF THE ORGANIZATIONEXECTOR MONO CLINATE681 303WATER AND EFFLUENTS 2018303-1INTERACTORS WITH WATER AS A SAMED RESOURCEWATER681 304WATER AND EFFLUENTS 2018303-2MATER MATERIA SAMECHAT OF WATER OSCIARGE-SELATED INPACTSWATER681 305WATER AND EFFLUENTS 2018303-2MATER WATER AS A SAMED RESOURCEWATER681 304WATER AND EFFLUENTS 2018303-2MATER WATER OSCIARGE-SELATED INPACTSWATER681 305WATER AND EFFLUENTS 2018303-2WATER MOTRATE SECONDEWATER681 306WATER AND EFFLUENTS 2018303-2WATER MOTRATE SECONDEWATER681 305WATER AND EFFLUENTS 2018303-2WATER MATERIA SECONDEWATER681 306WATER AND EFFLUENTS 2018303-2EXECTOR MATER SECONDEWATER681 306WATER AND EFFLUENTS 2018303-2EXECTOR SECONDEEXECTOR SECONDE681 306HISSICHS 2016303-2EXECTOR SECONDESEXECTOR SECONDEEXECTOR	
6 #1 301HATESIALS 2016301-1HATESIALS 05ED BY WEIGHT 08 VOLUMECLICOLLA ECONOMY8 #1 301HATESIALS 2016301-2RECYCLED INPUT MATESIALS USEDCLICOLLA ECONOMY6 #1 302ELEGNY 2016302-1ELEGNY 008SUMPTION UNITIN THE 08GANIZATIONELEGNY 20166 #1 302INERGY 2016302-2ELEGNY 000SUMPTION 001010 EO F tHE 08GANIZATIONELEGNY 20166 #1 302INERGY 2016302-2ELEGNY 2016 OF THE 08GANIZATIONELEGNY 20166 #1 303WATES AND EFFLUENTS 2018302-1INTERATIONS WITH WATER AS A SHARED RESOURCEWATER6 #1 303WATES AND EFFLUENTS 2018303-1INTERATIONS WITH WATER AS A SHARED RESOURCEWATER6 #1 304WATES AND EFFLUENTS 2018303-2MANEE AND EFFLUENTS 2018WATER6 #1 305WATES AND EFFLUENTS 2018303-3WATER WITE DISCHARGEWATER6 #1 305WATES AND EFFLUENTS 2018303-4WATER DISCHARGEWATER6 #1 305ENSTORS 2016305-1DIBECT (GEOPE 1) GRE EHISSIONSENSTORS 20166 #1 305ENSTORS 2016306-2ENSTORS 2016 EHISSIONSENSTORS 20166 #1 305ENSTORS 2016306-3OTHER INDIRECT (GEOPE 2) GRE EHISSIONSENSTORS 20166 #1 305ENSTORS 2016306-4GRE HISSIONS INITE AND THE STORS 2016ENSTORS 20166 #1 305ENSTORS 2016306-1MATE ENSTORSMATE6 #1 305ENSTORS 2016306-2INTERATION CLIDENT ANSTE-RELATED INPACTSMATE6 #1 306WATE 2020306-1MAT	
081301MATERIALS 2016S01-2RECYCLED INPUT MATERIALS USEDCEREUA RECOMONY081302ENEROY 2016S02-1ENEROY CONSUMPTION WITHIN THE OBGANIZATIONENEROY AND CLIMATE081302ENEROY 2016S02-2ENEROY CONSUMPTION OUTSIDE OF THE OBGANIZATIONENEROY AND CLIMATE081302ELEGY 2016S02-3ENEROY CONSUMPTION OUTSIDE OF THE OBGANIZATIONENEROY AND CLIMATE081303MATER AND EFFLUENTS 2018S02-1INTERACTIONS WITH MATER AS A SARAED ESCONDECWATER081304MATER AND EFFLUENTS 2018S02-2MARAECNEN OF WATER BISCONAGE-BELATED INPACTSWATER081305WATER AND EFFLUENTS 2018S03-4MATER MATER DISCONAGE-BELATED INPACTSWATER081306WATER AND EFFLUENTS 2018S03-4MATER DISCONAGE-BELATED INPACTSWATER081307WATER AND EFFLUENTS 2018S03-4MATER DISCONAGEWATER081308WATER AND EFFLUENTS 2018S03-4VATER DISCONAGE-BELATED INPACTSWATER081305ENESSIONS 2016S03-4OLIMETER COOPE 1) GHE ENISSIONSENEROY AND CLIMATE081306ENISSIONS 2016S03-4OLIMETER (SCOPE 2) GHE ENISSIONSENEROY AND CLIMATE081307ENISSIONS 2016S03-5ENEROY INDIRECT (SCOPE 2) GHE ENISSIONSENEROY AND CLIMATE081308ENISSIONS 2016S03-4ANTER ENISSIONS INTERSITYENEROY AND CLIMATE081306ENISSIONS 2016S03-6ANTER ENISSIONS INTERSITYENEROY AND CLIMATE081306KAISE 2020S03-1NASTE ENISSIONS INTERSITYENEROY	
BET BODExcept valueDescDescDescDescBET BODExcept value302-2Except value consummation within his deganizationExcept valueExcept valueBET 302Except value302-2Except value consummation within his deganizationExcept valueExcept valueBET 302Except value302-2Except valueConsummation within value as a shake becouseExcept valueExcept valueBET 303Watte And Erfuents zous303-1Interactions within watte as a shake becouseWatte valueWatte valueWatte valueBET 303Watte And Erfuents zous303-2Makaetent of watte As a shake becouseWatte valueWatte valueBET 303Watte And Erfuents zous303-3Watte Natte ValueWatte And Erfuents zousWatte And Erfuents zousWatte And Erfuents zous303-4Watte Nate Discommatication (scope z) one enissionsWatte And Erfuents zousWatte And Erfuents zous305-2Extent Hobitaci (scope z) one enissionsExtent valueWatte And ErfuentsBET 305Erissions zous305-3Extent Indiatei (scope z) one enissionsExtent value clinateExtent valueExtent valueBET 305Erissions zous305-3Extent Indiatei (scope z) one enissionsExtent valueExtent valueExtent valueBET 305Erissions zous305-3Extent Indiatei (scope z) one enissionsExtent valueExtent valueExtent valueBET 305Erissions zous305-3Extent Indiatei (scope z) one enissionsExtent valueExten	
GRI 302 ENERGY 2015 302-2 ENERGY CONSUMPTION OUTSIDE OF THE ORGANIZATION ENERGY 2018 ENERGY AND CLIMATE GRI 302 ENERGY 2018 302-3 ENERGY INTENSITY ENERGY 2018 MATER GRI 303 WATER AND EFFLUENTS 2018 303-1 INTERACTIONS WITH WATER AS A SHARED RESOURCE WATER GRI 303 WATER AND EFFLUENTS 2018 303-2 MANABERKENT OF WATER DISDMARGE-RELATED INPACTS WATER GRI 303 WATER AND EFFLUENTS 2018 303-4 WATER AND EFFLUENTS 2018 VATER GRI 304 WATER AND EFFLUENTS 2018 303-4 WATER BISDMARGE WATER WATER AND EFFLUENTS 2018 VATER GRI 305 INISSIONS 2016 305-1 DIEGET (SCOPE 1) GHE ENSIONS ENERGY AND CLIMATE GRI 305 ENISSIONS 2016 305-1 DIEGET (SCOPE 2) GHE ENISSIONS ENERGY AND CLIMATE GRI 305 ENISSIONS 2016 305-3 OTHER INDIRECT (SCOPE 2) GHE ENISSIONS ENERGY AND CLIMATE GRI 305 ENISSIONS 2016 305-4 OTHER INDIRECT (SCOPE 2) GHE ENISSIONS ENERGY AND CLIMATE GRI 306 ENISSIONS 2016 305-4	
BRI 302ENERGY 2016302-3ENERGY INTENSITYENERGY INTENSITYBRI 303NATER AND EFFLUENTS 2018303-1INTERACTIONS WITH WATER AS A SHARED RESOURCEWATERBRI 303NATER AND EFFLUENTS 2018303-2NANAGEMENT OF WATER DISCHARGE-RELATED IMPACTSWATERBRI 303WATER AND EFFLUENTS 2018303-3WATER MUTHORAWALWATERBRI 304WATER AND EFFLUENTS 2018303-4WATER DISCHARGEWATERBRI 305ENISSIONS 2016305-4DIRECT (SCOPE 1) GHG EMISSIONSENERGY AND CLIMATEBRI 305ENISSIONS 2016305-2ENERGY INDIRECT (SCOPE 2) GHG EMISSIONSENERGY AND CLIMATEBRI 305ENISSIONS 2016305-3OTHER INDIRECT (SCOPE 2) GHG EMISSIONSENERGY AND CLIMATEBRI 305ENISSIONS 2016305-4OTHER INDIRECT (SCOPE 2) GHG EMISSIONSENERGY AND CLIMATEBRI 305ENISSIONS 2016305-3OTHER INDIRECT (SCOPE 2) GHG EMISSIONSENERGY AND CLIMATEBRI 305EMISSIONS 2016305-4GHE EMISSIONS INTENSITYENERGY AND CLIMATEBRI 305EMISSIONS 2016305-7MITROBEN DISTIES (GNX), SUFFR OXTOBES (GNX), AND OTHER SIGNIFICANT ATE EMISSIONSENERGY AND CLIMATEBRI 305INSIS 2020305-1MATE ENERGY IN ASTE-RELATED IMPACTSMATEBRI 306MASTE 2020306-2MATER ENERGY IN ASTE-RELATED IMPACTSMASTEBRI 306MASTE 2020306-3WASTE EDIEGTICANT ASTE-RELATED IMPACTSMASTEBRI 306MASTE 2020306-3WASTE EDIEGTICANT ASTE-RELATED IMPACTSMA	
ART 80 30WATER AND EFFLUENTS 2018303-1INTERACTIONS WITH WATER AS A SHARED RESOURCEMATERBRI 303WATER AND EFFLUENTS 2018303-2MANAGEMENT OF WATER DISCHARGE-RELATED IMPACTSWATERBRI 304WATER AND EFFLUENTS 2018303-3WATER WITH MARAWALWATERBRI 305WATER AND EFFLUENTS 2019303-4WATER DISCHARGEWATERBRI 305ENISSIONS 2018305-1DIEGOT (SCOPE 1) GHE EMISSIONSENERGY AND CLIMATEBRI 305ENISSIONS 2018305-2ENERGY INDIRECT (SCOPE 2) GHE EMISSIONSENERGY AND CLIMATEBRI 305ENISSIONS 2018305-3OTHER INDIRECT (SCOPE 2) GHE EMISSIONSENERGY AND CLIMATEBRI 305ENISSIONS 2018305-4GHE MISSIONS INTENSITYENERGY AND CLIMATEBRI 305ENISSIONS 2018305-7NITROGEN OXIDES (NOX), SWITH WASTE-RELATED IMPACTSDATA SUMMARYBRI 306WASTE 2020306-1WASTE EGENERATION AND SIGNIFICANT WASTE-RELATED IMPACTSWASTEBRI 306WASTE 2020306-3MANAGEMENT OF SIGNIFICANT WASTE-RELATED IMPACTSWASTEBRI 306WASTE 2020306-4WASTE EGENERATION AND SIGNIFICANT WASTE-RELATED IMPACTSWASTEBRI 306WASTE 2020306-5WASTE EGENERATION AND SIGNIFICANT WASTE-RELATED IMPACTSWASTEBRI 306WASTE 2020306-4WASTE EGENERATION MASTE-RELATED IMPACTSWASTEBRI 306WASTE 2020306-5WASTE EGENERATION AND SIGNIFICANT WASTE-RELATED IMPACTSWASTEBRI 306WASTE 2020306-6WASTE EGENERATION AND	
BRI 303WATER AND EFFLUENTS 2018S09-2MANAGEMENT OF WATER DISCHARGE-RELATED IMPACTSWATERBRI 303WATER AND EFFLUENTS 201830-3WATER WITHDBAWALWATERBRI 304WATER AND EFFLUENTS 201830-4WATER DISCHARGE-RELATED IMPACTSWATERBRI 305WATER AND EFFLUENTS 201830-4WATER DISCHARGE-RELATED IMPACTSWATERBRI 305ENISSIONS 201630-4DIRECT (SCOPE 1) GHE EHISSIONSENERGY AND CIIMATEBRI 305ENISSIONS 201630-5ENERGY INDIRECT (SCOPE 2) GHE EHISSIONSENERGY AND CIIMATEBRI 305ENISSIONS 201630-4OTHER INDIRECT (SCOPE 2) GHE EHISSIONSENERGY AND CIIMATEBRI 305ENISSIONS 201630-5OTHER INDIRECT (SCOPE 2) GHE EHISSIONSENERGY AND CIIMATEBRI 305ENISSIONS 201630-4OTHER INDIRECT (SCOPE 2) GHE EHISSIONSENERGY AND CIIMATEBRI 305ENISSIONS 201630-5OTHER INDIRECT (SCOPE 2) GHE EHISSIONSENERGY AND CIIMATEBRI 306MASTE 202030-4SO-4SO-4SO-4SO-4BRI 307MASTE 202030-5MASTE EDIERT AND SIGNIFICANT WASTE-RELATED IMPACTSWASTEBRI 308MASTE 202030-4MASTE DIERGETED TO DISPOSALWASTEBRI 307ENVIRONHENTAL COMPLIANCE 201830-1NON-COMPLIANCE WITH ENVIRONHENTAL LAWS AND REGULAITONSMASTEBRI 307ENVIRONHENTAL COMPLIANCE 201830-1NON-COMPLIANCE WITH ENVIRONHENTAL LAWS AND REGULAITONSMERTIONSBRI 307ENVIRONHENTAL COMPLIANCE 201830-1NON-C	
RRI 303WATER AND EFFLUENTS 2018303-3WATER WITHDRAWALWATERRRI 304WATER AND EFFLUENTS 2018303-4WATER DISCHARGEWATERRRI 305EHISSIDNS 2016305-1DIRECT (SCOPE 1) GHG EMISSIDNSEHERGY AND CLIMATERRI 305EHISSIDNS 2016306-2EHERGY INDIRECT (SCOPE 2) GHG EMISSIDNSEHERGY AND CLIMATERRI 305EHISSIDNS 2016305-3OTHER INDIRECT (SCOPE 2) GHG EMISSIDNSEHERGY AND CLIMATERRI 305EHISSIDNS 2016305-4GHG EMISSIDNS INTENSITYEHERGY AND CLIMATERRI 305EHISSIDNS 2016305-7NITROBEN OXIDES (NOX), SULFUR OXIDES (SOV), AND OTHER SIGNIFICANT AIR EMISSIDNSDATA SUMMARYRRI 306WASTE 2020306-1WASTE GERERATION AND SIGNIFICANT WASTE-RELATED IMPACTSWASTERRI 306WASTE 2020306-2MANAGEMENT OF SIGNIFICANT WASTE-RELATED IMPACTSWASTERRI 306WASTE 2020306-3WASTE GERERATED FROM DISPOSALWASTERRI 307ENVIRONMENTAL COMPLIANCE 2016307-1NON-COMPLIANCE WITH ENVIRONMENTAL LAWS AND REGULATIONSWASTERRI 307ENVIRONMENTAL COMPLIANCE 2016307-1NON-COMPLIANCE WITH ENVIRONMENTAL LAWS AND REGULATIONSOPERATIONERRI 307EHIVIRONMENTAL 2016401-1NEW EMPLOYEE HURNOVERENDIGUTIONERTALENDICYCE EXPERIENCE	
RAT 303WATER AND EFFLUENTS 2018303-4WATER DISCHARGEWATER AND EFFLUENTS 2018305-4WATER DISCHARGEGRI 305EMISSIONS 2016305-1DIRECT (SCOPE 1) GHG EMISSIONSENERGY AND CLIMATEGRI 304EMISSIONS 2016305-2ENERGY INDIRECT (SCOPE 2) GHG EMISSIONSENERGY AND CLIMATEGRI 305EMISSIONS 2016305-3OTHER INDIRECT (SCOPE 2) GHG EMISSIONSENERGY AND CLIMATEGRI 305EMISSIONS 2018305-4SHG EMISSIONS INTENSITYENERGY AND CLIMATEGRI 305EMISSIONS 2018305-7NITROGEN OXIDES (NOX). SULFUR OXIDES (SOX). AND OTHER SIGNIFICANT AIR EMISSIONSDATA SUMMARYGRI 305MASTE 2020306-1WASTE GENERATION AND SIGNIFICANT WASTE-RELATED IMPACTSWASTEGRI 306MASTE 2020306-2MANAGEMENT OF SIGNIFICANT WASTE-RELATED IMPACTSWASTEGRI 306MASTE 2020306-3WASTE GENERATEDWASTE GENERATEDGRI 306MASTE 2020306-4WASTE DIVERTED FROM DISPOSALWASTEGRI 307INJIROMENTAL COMPLIANCE 2016307-1NON-COMPLIANCE WITH ENVIRONMENTAL LAWS AND REGULATIONSWASTEGRI 307HUIGMENTAL COMPLIANCE 2016307-1NON-COMPLIANCE WITH ENVIRONMENTAL LAWS AND REGULATIONSOPERATIONSGRI 308HUIGMENTAL COMPLIANCE 2016401-1NON-COMPLIANCE WITH ENVIRONMENTAL LAWS AND REGULATIONSOPERATIONS	
RR1 305EMISSIONS 2016305-1DIRECT (SCOPE 1) GHG EMISSIONSEMERGY AND CLIMATEGR1 305EMISSIONS 2016305-2ENERGY INDIRECT (SCOPE 2) GHG EMISSIONSEMERGY AND CLIMATEGR1 305EMISSIONS 2016305-3OTHER INDIRECT (SCOPE 2) GHG EMISSIONSEMERGY AND CLIMATEGR1 305EMISSIONS 2016305-4GHG EMISSIONS INTENSITYEMERGY AND CLIMATEGR1 305EMISSIONS 2016305-7NITROGEN OXIDES (NOX), SULFUR OXIDES (SOX), AND OTHER SIGNIFICANT AIR EMISSIONSDATA SUMMARYGR1 305MASTE 2020306-1WASTE GENERATION AND SIGNIFICANT WASTE-RELATED IMPACTSMASTEGR1 306WASTE 2020306-2MANAGEMENT OF SIGNIFICANT WASTE-RELATED IMPACTSWASTEGR1 306WASTE 2020306-3WASTE GENERATION AND SIGNIFICANT WASTE-RELATED IMPACTSWASTEGR1 306WASTE 2020306-4WASTE GENERATEDWASTEGR1 306WASTE 2020306-5WASTE DIFECTED TO DISPOSALWASTEGR1 307INVIRONMENTAL COMPLIANCE 2016307-1NON-COMPLIANCE WITH ENVIRONMENTAL LAWS AND REGULATIONSWASTEGR1 307ENVIRONMENTAL COMPLIANCE 2016307-1NON-COMPLIANCE WITH ENVIRONMENTAL LAWS AND REGULATIONSDEPERTIONESGR1 307ENVIRONMENTAL COMPLIANCE 2016307-1NON-COMPLIANCE WITH ENVIRONMENTAL LAWS AND REGULATIONSEMPLOYEE EXPERIENCEGR1 307ENVIRONMENTAL COMPLIANCE 2016307-1NON-COMPLIANCE WITH ENVIRONMENTAL LAWS AND REGULATIONSEMPLOYEE EXPERIENCEGR1 307HUSTON MASTE 2015MASTE 2015MASTE 2015MASTE<	
GRI 305 EMISSIONS 2018 305-2 ENERGY INDIRECT (SCOPE 2) GHG EMISSIONS ENERGY AND CLIMATE GRI 305 EMISSIONS 2016 305-3 OTHER INDIRECT (SCOPE 2) GHG EMISSIONS ENERGY AND CLIMATE GRI 305 EMISSIONS 2016 305-4 GHG EMISSIONS INTENSITY ENERGY AND CLIMATE GRI 305 EMISSIONS 2016 305-7 NITROGEN OXIDES (NOX), SULFUR OXIDES (SOX), AND OTHER SIGNIFICANT AIR EMISSIONS DATA SUMMARY GRI 306 WASTE 2020 306-1 WASTE GENERATION AND SIGNIFICANT WASTE-RELATED IMPACTS WASTE GRI 306 WASTE 2020 306-2 MANAGEMENT OF SIGNIFICANT WASTE-RELATED IMPACTS WASTE GRI 306 WASTE 2020 306-3 WASTE GENERATED IMPACT WASTE GRI 306 WASTE 2020 306-4 WASTE DIVERTED FROM DISPOSAL WASTE WASTE GRI 307 ENVIRONMENTAL COMPLIANCE 2016 307-1 NON-COMPLIANCE WITH ENVIRONMENTAL LAWS AND REGULATIONS WASTE GRI 307 ENVIRONMENTAL COMPLIANCE 2016 307-1 NON-COMPLIANCE WITH ENVIRONMENTAL LAWS AND REGULATIONS OFERATIONS GRI 307 ENVIRONMENTAL COMPLIANCE 2016 307-1 NON-COMPLIANCE WITH ENVIRONMENTAL LAWS AND REGULATIONS OFERATIONS GRI 307 ENVIRONMENTAL COMPLIANCE 2016 307-1 NON-COMPLIANCE WITH ENVIRONMENTAL LAWS AND REGULATIONS	
GRI 305EMISSIONS 2016305-3OTHER INDIRECT (SCOPE 3) GHG EMISSIONSENERGY AND CLIMATEGRI 305EMISSIONS 2016305-4GHG EMISSIONS INTENSITYENERGY AND CLIMATEGRI 305EMISSIONS 2016305-7NITROGEN 0XIDES (NOX), SULFUR 0XIDES (SOX), AND OTHER SIGNIFICANT AIR EMISSIONSDATA SUMMARYGRI 306WASTE 2020306-1WASTE GENERATION AND SIGNIFICANT WASTE-RELATED IMPACTSWASTEGRI 306WASTE 2020306-2MANAGEMENT OF SIGNIFICANT WASTE-RELATED IMPACTSWASTEGRI 306WASTE 2020306-3WASTE GENERATEDWASTE GENERATEDGRI 306WASTE 2020306-3WASTE GENERATEDWASTE OTHER DISPOSALWASTEGRI 306WASTE 2020306-5WASTE DIRECTED TO DISPOSALWASTEWASTEGRI 307ENVIRONMENTAL COMPLIANCE 2016307-1NON-COMPLIANCE WITH ENVIRONMENTAL LAWS AND REGULATIONSOPERATIONSGRI 307ENVIRONMENTAL COMPLIANCE 2016401-1NON-COMPLIANCE WITH ENVIRONMENTAL LAWS AND REGULATIONSOPERATIONS	
GRI 305EMISSIONS 2016305-4GHG EMISSIONS INTENSITYENERGY AND CLIMATEGRI 305EMISSIONS 2016305-7NITROGEN OXIDES (NOX), SULFUR OXIDES (SOX), AND OTHER SIGNIFICANT AIR EMISSIONSDATA SUMMARYGRI 306WASTE 2020306-1WASTE GENERATION AND SIGNIFICANT WASTE-RELATED IMPACTSWASTEGRI 306WASTE 2020306-2MANAGEMENT OF SIGNIFICANT WASTE-RELATED IMPACTSWASTEGRI 306WASTE 2020306-3WASTE GENERATEDWASTE GENERATEDGRI 306WASTE 2020306-4WASTE DIVERTED FROM DISPOSALWASTEGRI 306WASTE 2020306-5WASTE DIVERTED FROM DISPOSALWASTEGRI 307ENVIRONMENTAL COMPLIANCE 2016307-1NON-COMPLIANCE WITH ENVIRONMENTAL LAWS AND REGULATIONSOPERATIONSGRI 307ENVIRONMENTAL COMPLIANCE 2016401-1NON-COMPLIANCE MITH ENVIRONMENTAL LAWS AND REGULATIONSOPERATIONS	
GRI 305EMISSIONS 2016305-7NITROGEN 0XIDES (NOX), SULFUR 0XIDES (SOX), AND OTHER SIGNIFICANT AIR EMISSIONSDATA SUMMARYGRI 306WASTE 2020306-1WASTE GENERATION AND SIGNIFICANT WASTE-RELATED IMPACTSWASTEGRI 306WASTE 2020306-3MANAGEMENT OF SIGNIFICANT WASTE-RELATED IMPACTSWASTEGRI 306WASTE 2020306-4WASTE GENERATEDWASTE GIVERATED FROM DISPOSALWASTEGRI 306WASTE 2020306-5WASTE DIVERTED FROM DISPOSALWASTEWASTEGRI 306SUNTONMENTAL COMPLIANCE 2016307-1NON-COMPLIANCE WITH ENVIRONMENTAL LAWS AND REGULATIONSOPERATIONSGRI 307ENVIRONMENTAL COMPLIANCE 2016307-1NON-COMPLIANCE WITH ENVIRONMENTAL LAWS AND REGULATIONSOPERATIONSGRI 401HUDYMEN 201640.1-1NEW EMPLOYEE HIRES AND EMPLOYEE TURNOVEREMPLOYEE CENTERINGEMPLOYEE EXPERIENCE	
GRI 306 WASTE 2020 306-1 WASTE GENERATION AND SIGNIFICANT WASTE-RELATED IMPACTS WASTE GRI 306 WASTE 2020 306-2 MANAGEMENT OF SIGNIFICANT WASTE-RELATED IMPACTS WASTE GRI 306 WASTE 2020 306-3 WASTE GENERATED IMPACTS WASTE GRI 306 WASTE 2020 306-3 WASTE GENERATED FROM DISPOSAL WASTE GRI 306 WASTE 2020 306-4 WASTE DIVERTED FROM DISPOSAL WASTE GRI 307 MASTE 2020 306-5 WASTE DIRECTED TO DISPOSAL WASTE GRI 307 ENVIRONMENTAL COMPLIANCE 2016 307-1 NON-COMPLIANCE WITH ENVIRONMENTAL LAWS AND REGULATIONS OPERATIONS GRI 307 ENVIRONMENTAL COMPLIANCE 2016 307-1 NON-COMPLIANCE MITH ENVIRONMENTAL LAWS AND REGULATIONS OPERATIONS GRI 307 ENVIRONMENTAL COMPLIANCE 2016 307-1 NON-COMPLIANCE MITH ENVIRONMENTAL LAWS AND REGULATIONS OPERATIONS	
GRI 306 WASTE 2020 S06-2 MANAGEMENT OF SIGNIFIGANT WASTE-RELATED IMPACTS WASTE GRI 306 WASTE 2020 S06-3 WASTE GENERATED WASTE DIVERTED FROM DISPOSAL GRI 306 WASTE 2020 S06-4 WASTE DIVERTED FROM DISPOSAL WASTE GRI 306 WASTE 2020 S06-5 WASTE DIVERTED TO DISPOSAL WASTE GRI 307 ENVIRONMENTAL COMPLIANCE 2016 S07-1 NON-COMPLIANCE WITH ENVIRONMENTAL LAWS AND REGULATIONS OPERATIONS GRI 401 EMPLOYMENT 2016 A01-1 NEW EMPLOYEE HIRES AND EMPLOYEE TURNOVER EMPLOYEE AND EMPLOYEE TURNOVER EMPLOYEE AND EMPLOYEE TURNOVER	
GRI 306 WASTE 2020 306-3 WASTE GENERATED WASTE GRI 306 WASTE 2020 306-4 WASTE DIVERTED FROM DISPOSAL WASTE GRI 307 MASTE 2020 306-5 WASTE DIRECTED TO DISPOSAL WASTE GRI 307 ENVIRONMENTAL COMPLIANCE 2016 307-1 NON-COMPLIANCE WITH ENVIRONMENTAL LAWS AND REGULATIONS OPERATIONS GRI 401 EMPLOYMENT 2016 401-1 NEW EMPLOYEE HIRES AND EMPLOYEE TURNOVER EMPLOYEE EXPERIENCE	
GRI 306 WASTE 2020 306-4 WASTE DIVERTED FROM DISPOSAL WASTE GRI 306 WASTE 2020 306-5 WASTE DIRECTED TO DISPOSAL WASTE GRI 307 ENVIRONMENTAL COMPLIANCE 2016 307-1 NON-COMPLIANCE WITH ENVIRONMENTAL LAWS AND REGULATIONS OPERATIONS GRI 401 EMPLOYMENT 2016 401-1 NEW EMPLOYEE HIRES AND EMPLOYEE TURNOVER EMPLOYEE EXPERIENCE	
GRI 306 waste 2020 306-5 waste directed to disposal waste GRI 307 environmental compliance 2016 307-1 non-compliance with environmental laws and regulations operations GRI 401 employment 2016 401-1 new employee hires and employee turnover employment 2016 employment 2016	
GRI 307 ENVIRONMENTAL COMPLIANCE 2016 307-1 NON-COMPLIANCE WITH ENVIRONMENTAL LAWS AND REGULATIONS OPERATIONS GRI 401 EMPLOYMENT 2016 401-1 NEW EMPLOYEE HIRES AND EMPLOYEE TURNOVER EMPLOYEE EXPERIENCE	
GRI 401 EMPLOYMENT 2016 401-1 NEW EMPLOYEE HIRES AND EMPLOYEE TURNOVER EMPLOYEE EXPERIENCE	
GRI 401 EMPLOYMENT 2016 401-2 BENEFITS PROVIDED TO FULL-TIME EMPLOYEES THAT ARE NOT PROVIDED TO TEMPORARY OR PART-TIME EMPLOYEES EMPLOYEE EXPERIENCE	
GRI 401 EMPLOYMENT 2016 401-3 PARENTAL LEAVE	
GRI 402 LABOR/MANAGEMENT RELATIONS 2016 402-1 MINIMUM NOTICE PERIODS REGARDING OPERATIONAL CHANGES EMPLOYEE EXPERIENCE	

OUR PERFORMANCE

i

64

f

OUR PRODUCTS

OUR PEOPLE

OUR PLANET

GRI Standard	GRI STANDARD TITLE	DISCLOSURE No.	DISCLOSURE TITLE	LOCATION IN REPORT	
GRI 403	OCCUPATIONAL HEALTH AND SAFETY 2018	403-1	OCCUPATIONAL HEALTH AND SAFETY MANAGEMENT SYSTEM	WORKER SAFETY	
GRI 403	OCCUPATIONAL HEALTH AND SAFETY 2018	403-2	HAZARD IDENTIFICATION, RISK ASSESSMENT, AND INCIDENT INVESTIGATION	WORKER SAFETY	
GRI 403	OCCUPATIONAL HEALTH AND SAFETY 2018	403-3	OCCUPATIONAL HEALTH SERVICES WORKER SAFETY		
GRI 403	OCCUPATIONAL HEALTH AND SAFETY 2018	403-4	WORKER PARTICIPATION, CONSULTATION, AND COMMUNICATION ON OCCUPATIONAL HEALTH AND SAFETY	WORKER SAFETY	
GRI 403	OCCUPATIONAL HEALTH AND SAFETY 2018	403-5	WORKER TRAINING ON OCCUPATIONAL HEALTH AND SAFETY	WORKER SAFETY	
GRI 403	OCCUPATIONAL HEALTH AND SAFETY 2018	403-6	PROMOTION OF WORKER HEALTH	WORKER SAFETY	
GRI 403	OCCUPATIONAL HEALTH AND SAFETY 2018	403-8	WORKERS COVERED BY AN OCCUPATIONAL HEALTH AND SAFETY MANAGEMENT SYSTEM	WORKER SAFETY	
GRI 403	OCCUPATIONAL HEALTH AND SAFETY 2018	403-9	WORK-RELATED INJURIES	WORKER SAFETY	
GRI 403	OCCUPATIONAL HEALTH AND SAFETY 2018	403-10	WORK-RELATED ILL HEALTH	WORKER SAFETY	
GRI 404	TRAINING AND EDUCATION 2016	404-1	AVERAGE HOURS OF TRAINING PER YEAR PER EMPLOYEE	EMPLOYEE EXPERIENCE	
GRI 404	TRAINING AND EDUCATION 2016	404-2	PROGRAMS FOR UPGRADING EMPLOYEE SKILLS AND TRANSITION ASSISTANCE PROGRAMS	EMPLOYEE EXPERIENCE	
GRI 404	TRAINING AND EDUCATION 2016	404-3	PERCENTAGE OF EMPLOYEES RECEIVING REGULAR PERFORMANCE AND CAREER DEVELOPMENT REVIEWS	EMPLOYEE EXPERIENCE	
GRI 405	DIVERSITY AND EQUAL OPPORTUNITY 2016	405-1	DIVERSITY OF GOVERNANCE BODIES AND EMPLOYEES	INCLUSION & DIVERSITY	
GRI 406	NON-DISCRIMINATION	406-1	INCIDENTS OF DISCRIMINATION AND CORRECTIVE ACTIONS TAKEN	HUMAN RIGHTS AND LABOR STANDARDS	
GRI 407	FREEDOM OF ASSOCIATION AND COLLECTIVE	407-1	OPERATIONS AND SUPPLIERS IN WHICH THE RIGHT TO FREEDOM OF ASSOCIATION	HUMAN RIGHTS AND LABOR STANDARDS; SUPPLY CHAIN MANAGMENT	
			AND COLLECTIVE BARGAINING MAY BE AT RISK		
GRI 408	BARGAINING 2016	408-1	OPERATIONS AND SUPPLIERS AT SIGNIFICANT RISK FOR INCIDENTS OF CHILD LABOR	HUMAN RIGHTS AND LABOR STANDARDS; SUPPLY CHAIN MANAGMENT	
GRI 409	CHILD LABOR 2016	409-1	OPERATIONS AND SUPPLIERS AT SIGNIFICANT RISK FOR INCIDENTS OF FORCED OR COMPULSORY LABOR	HUMAN RIGHTS AND LABOR STANDARDS; SUPPLY CHAIN MANAGMENT	
GRI 412	FORCED OR COMPULSORY LABOR 2016	412-1	OPERATIONS THAT HAVE BEEN SUBJECT TO HUMAN RIGHTS REVIEWS OR IMPACT ASSESSMENTS	HUMAN RIGHTS AND LABOR STANDARDS	
GRI 412	HUMAN RIGHTS ASSESSMENT 2016	412-2	EMPLOYEE TRAINING ON HUMAN RIGHTS POLICIES OR PROCEDURES	HUMAN RIGHTS AND LABOR STANDARDS	
GRI 412	HUMAN RIGHTS ASSESSMENT 2016	412-3	SIGNIFICANT INVESTMENT AGREEMENTS AND CONTRACTS THAT INCLUDE HUMAN RIGHTS CLAUSES	HUMAN RIGHTS AND LABOR STANDARDS	
			OR THAT UNDERWENT HUMAN RIGHTS SCREENING		
GRI 413	HUMAN RIGHTS ASSESSMENT 2016	413-1	OPERATIONS WITH LOCAL COMMUNITY ENGAGEMENT, IMPACT ASSESSMENTS, AND DEVELOPMENT PROGRAMS	COMMUNITY STEWARDSHIP	
GRI 413	LOCAL COMMUNITIES 2016	413-2	OPERATIONS WITH SIGNIFICANT ACTUAL AND POTENTIAL NEGATIVE IMPACTS ON LOCAL COMMUNITIES	COMMUNITY STEWARDSHIP	
GRI 414	LOCAL COMMUNITIES 2016	414-1	NEW SUPPLIERS THAT WERE SCREENED USING SOCIAL CRITERIA SUPPLY CHAIN MANAGEMENT		
GRI 415	SUPPLIER SOCIAL ASSESSMENT 2016	415-1	POLITICAL CONTRIBUTIONS IPG does not make any direct political contributions. Currently, we are unaware of any indirect political contributions from memberships of association.		
GRI 416	PUBLIC POLICY 2016	416-1	ASSESSMENT OF THE HEALTH AND SAFETY IMPACTS OF PRODUCT AND SERVICE CATEGORIES	PRODUCT PERFORMANCE	
GRI 417	CUSTOMER HEALTH AND SAFETY 2016	417-1	REQUIREMENTS FOR PRODUCT AND SERVICE INFORMATION AND LABELING	PRODUCT PERFORMANCE	
GRI 417	MARKETING AND LABELING 2016	417-2	INCIDENTS OF NON-COMPLIANCE CONCERNING PRODUCT AND SERVICE INFORMATION AND LABELING There were no incidents of non-compliance concerning product and service information labeling.		

OUR PERFORMANCE

SUSTAINABILITY REPORT 2020

65

0	UR PROFILE	O U R	P R O D U C T S	OUR PEOPLE	OUR P	LANET	OUR PERFORMANCE
GRI Standard	GRI STANDARD TITLE	DISCLOSURE NO.	DISCLOSURE TITLE			LOCATION IN REPORT	
GRI 417	MARKETING AND LABELING 2016	417-3		INCIDENTS OF NON-COMPLIANCE CONCERNING MARKETING COMMUNICATIONS There were no incidents of non-compliance concerning marketing communications.			
GRI 418 GRI 419	MARKETING AND LABELING 2016 Customer Privacy 2016	418-1 419-1		SUBSTANTIATED COMPLAINTS CONCERNING BREACHES OF CUSTOMER PRIVACY AND LOSSES OF CUSTOMER DATA Non-Compliance with laws and regulations in the social and economic area			

SASB Index

f

TOPIC	CODE	ACCOUNTING METRIC
GREENHOUSE GAS EMISSIONS	RT-CP-110A.1	GROSS GLOBAL SCOPE 1 EMISSIONS, PERCENTAGE COVERED UNDER EMISSIONS-LIMITING REGULATIONS
	RT-CP-110A.2	DISCUSSION OF LONG-TERM AND SHORT-TERM STRATEGY OR PLAN TO MANAGE SCOPE 1 EMISSIONS, EMISSIONS REDUCTION TARGETS, AND AN ANALYSIS OF PERFORMANCE AGAINST THOSE TARGETS
AIR QUALITY	RT-CP-120A.1	AIR EMISSIONS OF THE FOLLOWING POLLUTANTS: (1) NOX (EXCLUDING N2O), (2) SOX, (3) VOLATILE ORGANIC COMPOUNDS (VOCS), AND (4) PARTICULATE MATTER (PM)
ENERGY MANAGEMENT	RT-CP-130A.1	(1) TOTAL ENERGY CONSUMED, (2) PERCENTAGE GRID ELECTRIGITY, (3) PERCENTAGE RENEWABLE, (4) TOTAL SELF-GENERATED ENERGY
WATER MANAGEMENT	RT-CP-140A.1	(1) TOTAL WATER WITHDRAWN, (2) TOTAL WATER CONSUMED, PERCENTAGE OF EACH IN REGIONS WITH HIGH OR EXTREMELY HIGH BASELINE WATER STRESS
	RT-CP-140A.2	DESCRIPTION OF WATER MANAGEMENT RISKS AND DISCUSSION OF STRATEGIES AND PRACTICES TO MITIGATE THOSE RISKS
	RT-CP-140A.3	NUMBER OF INCIDENTS OF NON-COMPLIANCE ASSOCIATED WITH WATER QUALITY PERMITS, STANDARDS, AND REGULATIONS
WASTE MANAGEMENT	RT-CP-150A.1	AMOUNT OF HAZARDOUS WASTE GENERATED, PERCENTAGE RECYCLED
PRODUCT SAFETY	RT-CP-250A.1	NUMBER OF RECALLS ISSUED, TOTAL UNITS RECALLED There were no recalls during the reporting period.
	RT-CP-250A.2	DISCUSSION OF PROCESS TO IDENTIFY AND MANAGE EMERGING MATERIALS AND CHEMICALS OF CONCERN
PRODUCT LIFECYCLE MANAGEMENT	RT-CP-410A.1	PERCENTAGE OF RAW MATERIALS FROM: (1) RECYCLED CONTENT, (2) RENEWABLE RESOURCES, AND (3) RENEWABLE AND RECYCLED CONTENT
	RT-CP-410A.2	REVENUE FROM PRODUCTS THAT ARE REUSABLE, RECYCLABLE, AND/OR COMPOSTABLE
	RT-CP-410A.3	DISCUSSION OF STRATEGIES TO REDUCE THE ENVIRONMENTAL IMPACT OF PACKAGING THROUGHOUT ITS LIFECYCLE
SUPPLY CHAIN MANAGEMENT	RT-CP-430A.1	TOTAL WOOD FIBER PROCURED, PERCENTAGE FROM CERTIFIED SOURCES
ACTIVITY METRIC	RT-CP-000.C	# OF EMPLOYEES

OUR PERFORMANCE

LOCATION IN REPORT

ENERGY AND CLIMATE

ENERGY AND CLIMATE

DATA SUMMARY

ENERGY AND CLIMATE

WATER

WATER

WATER

WASTE

PRODUCT MATERIAL HEALTH CIRCULAR ECONOMY PRODUCT DESIGN AND INNOVATION PRODUCT DESIGN AND INNOVATION; PRODUCT MATERIAL HEALTH CIRCULAR ECONOMY ORGANIZATIONAL OVERVIEW

